The Finance in the Capital Market and Credit Rating in India

Hideaki Ohta

Professor at Ehime University
3, Bunkyo-cho, Matsuyama City, Ehime Prefecture, 790-8577, Japan.
Phone/ Fax +81-89-927-9266
Email: ohtah@LL.ehime-u.ac.jp
URL: http://www.ehime-u.ac.jp/

The paper is part of the research on "Model Building on Standardization of Assessment Methods of Credit Risk in Major Asian Countries"

> Center for China and Asian Studies Nihon University College of Economics 1-3-2 Misaki-cho, Chiyoda-ku Tokyo 101-8360

> > Phone: +81-3-3219-3523 Fax: +81-3-3219-3529

Table of Contents

- 1. Financial/Capital Market in India
- (1) General Feature of the Capital Markets in India
- (2) Financial Markets and Corporate Finance
- (3) Bond Markets in India: Overview
- (4) Corporate debt market
- (5) Other Debt Instruments
- (6) Credit risks (for authorities, firms, investors)
- (7) Constraints of development of private debt markets
- 2. Credit Rating Agencies in India
- (1) General Feature
- (2) Systems of credit ratings (regulating authorities; regulations, etc.)
- (3) Overview of Credit rating agencies in India
 - i) Credit Rating Information Services of India Limited(CRISIL) [S&P affiliate]
 - ii) Investment Information and Credit Rating Agency of India (ICRA) [Moody's affiliate]
 - iii) Credit Analysis & Research Limited (CARE)
- (4) Differences of domestic credit rating agencies and major foreign credit rating agencies
- (5) Techniques / methods of credit ratings
- (6) Examples of credit ratings
- (7) Credit rating agencies and Basel II
- (8) Problems to be addressed for expanding local credit ratings
- 3. Problems to be solved and Outlook of Indian Capital Market
- (1) Constraints of development of corporate financial markets
- (2) Government policies towards capital markets
- (3) Problems to be solved for Credit Rating in India
- (4) Promotion of domestic financial and capital markets (in terms of direct finance)
- (5) Outlook and Prospects: Problems to be addressed for expanding the local debt markets and credit rating activities

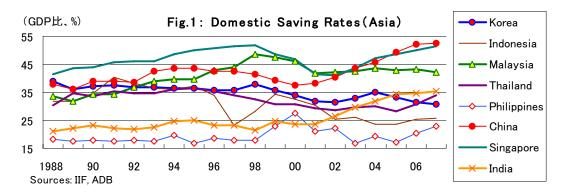
References

[Appendix] Example of Credit Ratings (CRISIL)

1. Financial/Capital Market in India

India is now one of the most promising developing countries in the 21st Century and the economy has grown rapidly in the past decade. Although the Indian economy is now decelerating its growth rate with decrease in production together with accelerated inflationary pressures, it is expected that the country will sustain a steady growth path in the 2010s.

The capital / financial markets in India have significantly expanded in the past decades. Accordingly, financial assets of private households domestic savings rate has steadily climbed up, now reaching to 35 % per GDP. The growth of domestic savings rate would contribute to mobilization of financial resources for infrastructure investment, as well as agricultural support and human capital development.



<u>Ta</u>	<u>ble</u>	1:	<u>India</u>	Pro	<u>file</u>

Table 1. Illula 11011c										
	2000/01	2001/02	2002/03	2003/04	2004/05	2005/06	2006/07	2007/08e	2008/09f	2009/10f
Population (mn)	1,019.0	1,037.0	1,055.0	1,073.0	1,090.0	1,107.0	1,124.0	1,140.9	_	_
GDPper capita (US\$)	452	461	481	559	643	731	815	1,026	_	_
GDP (US\$ bn)	460.2	477.8	507.1	599.4	700.9	808.7	916.4	1,170.5	1,301.2	1,473.9
Real GDP (% Change)	4.4	5.8	3.8	8.5	7.5	9.4	9.6	9.0	6.2	5.0
Wholesale Price	6.9	3.4	3.4	5.5	6.5	4.4	6.2	6.4	5.2	_
Industrial production % change	6.4	2.4	6.8	6.0	8.5	8.1	10.6	8.1	_	_
Agricultural production % change	-0.2	6.2	-7.2	10.0	-0.1	5.9	3.8	4.5	_	_
Trade balance, customs (\$ million)	-993	-2,109	-2,887	-6,298	-15,465	-31,357	-36,691	382,141	496,150	_
Exports, fob (\$ million)	45,452	44,703	53,774	66,285	85,206	105,152	128,083	158,461	202,250	_
% change previous year	19.5	-0.9	17.7	22.3	31.2	25.1	21.0	24.8	27.6	_
Imports, fob (\$ million)	52,123	50,652	58,021	72,006	107,023	141,357	172,137	223,680	293,900	_
% change previous year	0.0	1.6	18.6	27.4	41.6	37.4	20.1	31.6	31.4	_
Current Account Balance (\$ million	-2,666	3,400	6,345	14,083	-2,470	-9,902	-9,766	-17,403	-32,500	-19,000
(Per cent of GDP)	-0.6	0.7	1.3	2.3	-0.4	-1.2	-1.1	-1.5	-2.7	-1.5
Reserve (ex.gold) (\$ million)	40,172	51,670	72,566	108,761	136,531	145,854	192,395	299,603	250,188	260,509
(Months of imports)	(6.0)	(8.0)	(9.8)	(12.4)	(10.5)	(8.6)	(9.2)	(11.3)	(8.5)	(8.9)
External Debt (\$ million)	113,130	113,493	117,596	127,104	139,491	149,781	181,577	237,956	215,118	220,628
% of GDP	24.6	23.8	23.2	21.2	19.9	18.5	19.8	20.3	17.7	17.4
% of Exports	175.7	174.0	150.7	131.0	104.8	88.5	85.0	91.4	79.3	77.0
Debt Service Ratio (%)	19.7	18.0	16.3	16.0	9.4	9.3	5.9	6.0	6.0	6.5
Yield on 91-day Treasury bill	9.2	7.1	5.8	4.5	4.9	5.7	6.7	7.1	7.1	_
BSE Sensex 30 (end-period)	3,604.4	3,469.4	3,048.7	5,590.6	6,492.8	$11,\!280.0$	13,072.1	15,644.4	9,092.7	_
Exchange Rate (Rs/\$, average)	45.7	47.7	48.4	46.0	44.9	44.3	45.2	40.3	45.2	48.0

Notes: Sensex, Yield on 91-day Treasury bill figures for November 2008. Forecast figures are based on IIF.

Source: IMF, World Bank, IIF

However, the country would still need a huge investment for infrastructure for further development. It is estimated that \$475 billion investment in infrastructure projects (roads, ports, power stations, etc.) would be required by 2012. However, the

fund to be invested would need at least \$162 billion, unless some domestic financial resources are to be found. Most of it should come from corporate bonds. Currently, the corporate bond market is about 3% of the country's gross domestic product. The target figure of funding infrastructure development is 9 percent of GDP by 2012, and it would require the funding would be raised by 1 percent each year by FY2011/12. So far, it would be difficult to finance all the funding from domestic resources: additional funding may have to resort to foreign capital.

In this context, the market for corporate bonds is expected to play a critical role in providing capital funding for the sustaining growth of the Indian economy. As shown in Table 2, the share of domestic debt securities per GDP in India is about 36% and that of Pakistan is 26%, which are relatively low compared with other major ASEAN and East Asian countries.

Table 2: Financial Market Profile [2006]

lable 2: Fina	nciai warke	L Prome La	[000]				
	Domesti	c debt	Equity r	market	Banking		
	securities	market	capitali	zation	assets		
	US\$ bn	%, GDP	US\$ bn	%, GDP	US\$ bn	%, GDP	
South Asia							
Bangladesh	7.3	11.9	3.6	5.8	32.7	52.8	
India	325.7	35.9	818.9	90.4	587.4	64.8	
Pakistan	33.4	26.3	45.4	35.3	50.7	39.4	
Sri Lanka	13.7	50.8	7.8	29.8	10.3	38.2	
Total	381.3	33.6	877	77.5	685.4	60.6	
Other Asia							
China	1183.6	44.4	2426.8	90.9	3509.9	131.6	
H.K	51	26.9	1715	903.6	297.6	156.8	
Indonesia	76.4	21.0	138.9	38.1	128.6	35.3	
Korea	1010	113.7	834.4	94.0	984	110.8	
Malaysia	146.2	98.2	235.6	1 58.2	199.4	133.9	
Philippines	44.9	38.4	67.9	58.0	51.5	44.0	
Singapore	79.2	59.9	384.3	290.8	162.9	123.3	
Thailand	109.7	53.2	140.2	68.0	228.7	110.9	
Total	2700.9	57.3	5942.5	126.0	5562.5	118.0	
OECD						_	
Germany	2247.7	77.3	1637.6	56.3	1063.7	139.8	
Japan	8406.2	193.7	4795.8	110.5	8984.6	207.0	
U.K	1237.6	52.8	3794.3	161.8	4423.2	188.6	
U.S.A.	22827.6	172.9	19286.2	146.1	12260.4	92.8	

Source: BIS, World Bank "South Asian Bond Markets" (2008), Tab.1.3

(1) General Feature of the Capital Markets in India

India has fairly developed equities markets for a developing country. Since 1996, the ratio of equity market capitalization to GDP has increased to 130% in 2007 from 32.1% in 1996. The banking sector expanded to 78.2% of GDP from 46.3% during the same period.

The financial and capital markets are well developed, especially in banking and stock trading. India has 23 small and 2 big stock exchanges (NSE and Bombay Stock Exchange, BSE) which account for about 90 % of trade. The domestic stock exchange

markets -National Stock Exchange (NSE), Bombay Stock Exchange (BSE) and other major stock exchanges in India have already equipped with electronically trading system. The National Stock Exchange(NSE), a nation-wide trading system, is the third largest in the world in the number of trades after NYSE and NASDAQ. The number of the listed companies on the stock exchanges is Over 7,000, the largest in the world. The average daily trading value of NSE is Rs.141,476 million and the trading value in FY2007/08 is Rs.35,510 billion. The number of securities available for trading was 1,624 at NSE (as of 30 June 2008). The total capitalization in India is US\$1373.3 billion and the equity market turnover is US\$394.2 billion as of the end of FY2007/08.

The market infrastructure in India has relatively been developed, where exist 11 custodian banks, 2 depositories with over 9 million beneficiary owner accounts, as well as internet trading clients at 1-2 million. An Indian company can raise foreign currency resources overseas through ADRs or GDRs, and foreign institutional investors (FIIs) could invest through sub-accounts in the stock markets in India. While the limit for investment in equity is 70 per cent, the rest could be invested in debt up to a maximum limit of 30 per cent.

The investment environment is favourable for investors, with regulations on corporate disclosure and protection for investors, as well as accounting standards close to international standards. The transactions are totally made electronically on a real time basis. It should be noted that India has T+1 and T+2 rolling settlement cycles as opposed to T+3 NYSE. The introduction of electronic transfer of securities brought down settlement costs markedly and also dematerialization has been progressed a paper-free securities market in the country. The Clearing Corporation of India Limited (CCIL) was established in 2001 to facilitate the clearing of trades and transactions in the foreign exchange and fixed income markets.

The development of government and corporate bond markets has not been so impressive in India: the bond market grew to a more modest 43.4% of GDP, from 21.3%.

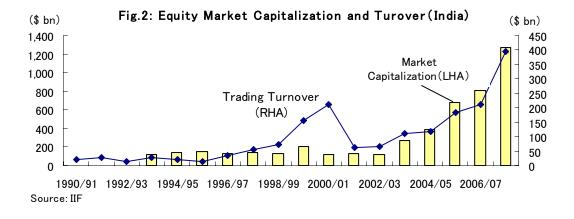
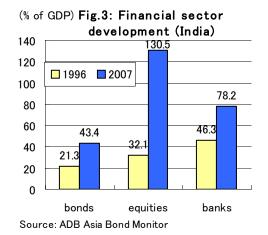
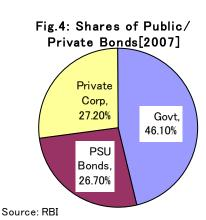


Table 3: Total and Government Debt									
Country	Total Domestic. Outstanding	% of GDP (a)	Govt. Securities	% of GDP (b)	Corporate Bonds	% of GDP (c)	(d): (b)/(a)		
T 11	Debt (2007)								
India	458.4	39.3	416.9	35.8	41.5	3.6	90.9		
Indonesia	88.0	21.2	78.7	19.0	9.3	2.2	89.5		
Thailand	136.0	55.3	94.7	38.5	41.3	16.8	69.6		
Malaysia	66.6	40.3	59.2	39.7	31.2	18.9	88.9		
China	1,687.3	51.9	550.6	20.6	1,136.7	35.0	32.6		
Russia	40.6	3.2	40.6	3.2	_		100.0		
Turkey	220.2	45.7	219.7	54.6	0.5	0.1	99.8		
Brazil	658.8	51.9	512.2	48.0	234.5	18.5	77.7		
Korea	1,107.5	112.8	466.0	52.5	641.5	65.3	42.1		
USA	6,480.8	47.0	6,229.9	47.2	2,918.8	21.2	96.1		
Japan	7,034.1	161.9	6,747.8	154.5	703.0	16.2	95.9		
Germany	1,312.0	40.3	1,222.7	42.2	171.597	5.3	93.2		
France	1,377.1	54.8	1,209.3	53.7	292.0	11.6	87.8		
U.K.	901.0	32.7	835.1	34.9	23.5	0.9	92.7		

(出所)BIS, IIF etc.





The bond market in India is characterized by predominance of public sector bonds (Government and PSU), of which issue size is Rs.702,530 million, compared with total share issued shares of Rs. 236,520 million in 2007. Although the issuance of corporate bonds had been relatively limited, corporate bonds have been increased since 2005, with the spur of economic growth in the past years.

The capital market is mainly monitored and regulated under the Securities Exchange Board of India (SEBI), and partly by Reserve Bank of India (RBI), with the latter responsible for supervision on the administration of public bonds.

Market Segment Issuers Instrumetns Investors GOI dated securities RBI Cenral Govt Treasury Bills DFIs Sovereign State Govt securities State Govt Index bonds, zero coupon bonds Banks **Gvt Agencies** Govt. Guaranteed State Bodies Bonds/ Debentures Pension **Public Funds** Sector PSUs PSU Bonds, Debentures, CP FIIs Commercial CD, Debentures, Bonds Banks/DFIs Corporates Bonds, Debentures Indiviuals Corporates Private CP, Ploating Rates Notes FCDs Sector PCDs, ZCBs Provident Funds

Fig.5: Structure of the Indian Debt Market

(2) Financial Markets and Corporate Finance

Pvt. Banks

The Indian markets still have structural weakness in the primary as well as secondary markets, as given below.

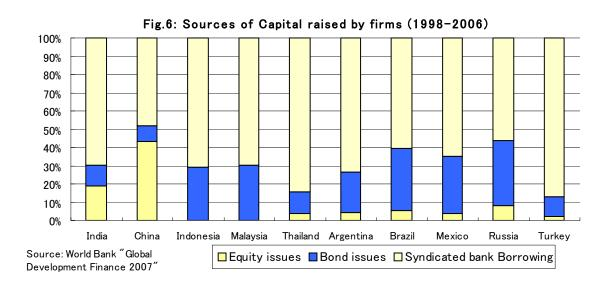
Bonds, Debentures

CPs & CDs

Insurance Trusts,

Mutual Funds

Major resources for corporate financing are bank loans. Bank credit continues to dominate corporate debt finance; banks account overall for 90% of financial assets.



Under fairly limited corporate bond market, limited number of firms undertake private placement. Compared with government bonds and PSU Bonds, the market facility for corporate bond trading is relatively weak, and the size and liquidity of the secondary market are also small.

Bank loans are six times bigger than the outstanding stock of Indian corporate bonds. There are not particular needs for firms to raise debt instruments, since abundant financial resources are available through bank loans. Also, many firms use their capital from self-financed resources. Therefore, the markets are generally characterized by lack of large and diverse investors and dedicated intermediaries.

With regard to relations between firms and banks, it is not very common to have special relationships in financing between firms and banks as seen in the post war Japan, which is called as 'main bank' system. There are no 'leading banks', nor 'house banks' in India. This could be partly accounted by the fact that it is forbidden in India to have financial institutions among the large holding company groups. It is therefore fairly common for ordinary firms to have commercial relationships and holding accounts in different banks in India.

Private placement is the most common way of issuance of corporate debt (bonds), and is the main scheme of issuance of corporate bonds from several reasons which include:

- i) Generally lower costs than public issues;
- ii) Simple procedures, compared with public issues, which require lengthy issuance procedures and complexity of administrative procedures/arrangements;
- iii) Deals can be tailor made to suit requirements of both issuer and the investor
- iv) Limited number of institutional investors in the corporate debt market.

(3) Bond Markets in India: Overview

The bond markets in India have been developed since 1991, dominated by the Government securities, and only small shares of corporate bonds.

The size and share of bond market in India is relatively small, compared with other emerging economies in Asia. The IPO value of equity in India is around \$3 billion, while that of corporate debt is about \$70 billion. The size of the capital market cannot be comparable to that of developed economies, nor NIEs or some ASEAN.

However, India's secondary market for public bonds is among the most liquid in Asia. It has 16 primary dealers that underwrite government debt sales and trade directly with the central bank. India also boasts an entire yield curve of securities with maturities as long as 30 years. Institutional facilities for bond markets are relatively favourable: BSE and NSE may make use of the existing infrastructure available with them for operating the trade matching platform for corporate bonds, with necessary modifications.

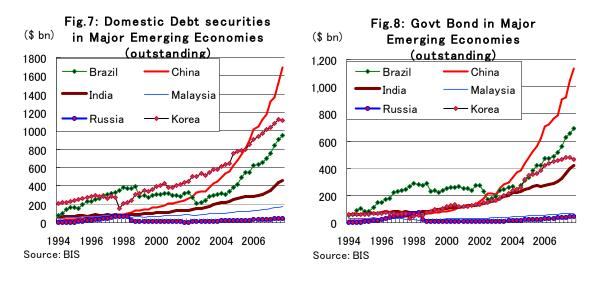
It is described the Indian bond market's potentiality is large as follows:

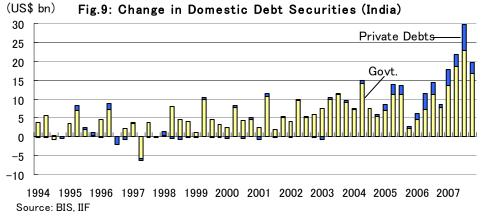
India is likely to become a huge player in the global bond business. "India's

domestic bond market is alongside Korea's in relative size and sophistication," says Marshall Mays, Hong Kong-based strategist at Emerging Alpha Asset Management. "Both could overtake Japan's under-used and Hong Kong's and Singapore's hamstrung markets within a few years."

Companies here are borrowing to expand as the economy surges. In just one example, Reliance Infocomm plans to borrow as much as \$1 billion to fund expansion and cement its place as India's biggest cellphone company.

(International Herald Tribune OCTOBER 11, 2004)





Capital markets dominated by Indian Government bonds and most of the domestically issued bonds are government bonds and/ or PSU (local government bonds). The government debt securities have achieved impressive growth in the past decade, and the market has become sophisticated, with a sovereign benchmark yield curve extending to 30 years. Since 1991 the Reserve bank of India (RBI) has introduced auctions in the primary market. The central government issues treasury bills through the RBI with maturities of 91, 182 and 364 days and dated securities, with maturities of 2-30 years.

The secondary market of the public bonds is liquid, but not for corporate bonds. The turnover ratio for government bonds is lower than most of emerging East Asia, and limited number of outstanding bonds indicates that the secondary market is small and illiquid.

Most of the traded bonds are government and public bonds in the secondary market. While corporate debt securities have been issued, especially since 1997, when banks were permitted to hold corporate debt securities, most securities are dominated by paper issued by state-owned enterprises (public sector undertakings, PSUs), and trading is fairly limited.

Government bonds are mostly owned by financial institutions like large commercial banks and UTI and other institutional investors (e.g. pension funds; private financial assets; etc). Banks tend to prefer holding 'safe' financial portfolio, which includes government bonds, rather than corporate bonds. Government and public sector bonds provide some advantage over corporate bonds and other financial instruments, since public sector banks are usually required to invest government securities, and regulated interest rates assured holding Govt. securities Besides, financial institutions are required to follow banking regulations, such as statutory liquidity reserve (SLR): banks are mandated to invest 25% of the net demand and time liabilities in government bonds or other approved government securities.

Under the current conditions of strict capital controls by the authority, it would be unrealistic to expect growth of domestic debt market of corporate bonds, since international investors cannot be authorized to trade debt instruments.

Very few public offered corporate debt (debentures) in the market traded, since there are not particular needs for firms to raise debt instruments: abundant financial resources are available through bank loans. Also, bond issuance through private placement is utilized as a pseudo financial scheme for many firms in India. Therefore, the cases of public offering of corporate bonds are very few in the capital market in India. It is also noted that there is little demand to hold private debt, either because retail investors have more attractive alternatives, or prohibited from participating in the market.

It is also to be noted that the Asian bonds schemes proposed for trading among the Asian markets might be fairly unrealistic to be realized in the near future, especially for the Indian context. There would be several steps to be undergone for India to introduce such bond schemes.

Reliance on public bonds: background

The current situation of dominant public bonds, especially Government bonds could be account for by the traditional structure of the fiscal balances have been deficit in India. Particularly, the central government has to provide the local states with financial support, and that have increased the general government spending. Although

fiscal balance has been improved recently, there still needs to issue government bonds locally. It is to be noted that the deficits of the central government are mostly financed by domestic financial resources; however, the needs of further financial resources are increasing especially in the spending for public purposes in the next decade.

Table 4: Fiscal Balances in India (% of GDP) Gross Fiscal Deficit **Primary Deficit** General General Central States Central 2002/03 -9.5-5.9 -4.1 -1.2 -3.1 -1.12003/04 -8.4 -4.5-4.4 -2.00.03 -1.5 2004/05 **-**4.0 0.04 -7.5-3.4 -1.4 -0.72005/06 -7.2-2.5-1.0-0.4-0.2-4.42006/07 -7.4-4.4 -3.0 -0.9-0.2-0.42007/08 -4.9-3.4-1.5-0.20.2 -0.12008/09 -0.2-4.6-2.5-2.10.2 -0.1

Note: Central government figures include off-budget program Source: Reserve Bank of India, IIF. 2008/09 fig. forecasted by IIF

(%, GDP) Fig.10: Fiscal Deficit (India)

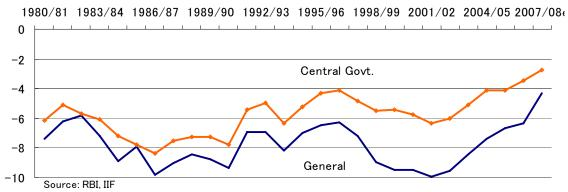


Table 5: Financing of the Central Government Budget (Rs. bn)2006/07 2007/08 2008/09 1,298.1 (100.0) **Budgest Balance** 425.7 (100.0) 1,332.9 (100.0) Domestic Fiancing, net 1,341.0 (94.1)1204.9 (92.8)1,223.0 (91.8)Market borrowing 1104.5 1106.71005.7 (2.4)(% GDP) (2.7)(1.9)387.2 Other receipts 127.2 145.1 Cash balnce 109.3 -289 72.2(5.9)93.2 109.9 (8.2)<u>Foreign financing, net</u> 84.7

Source: Ministry of Finance and IIF

On the other hand, corporate bonds markets are still to be developed, and the share of the corporate debt per GDP is still small by international comparison.

Institutional facilities for bond markets are relatively favourable: BSE and NSE may make use of the existing infrastructure available with them for operating the trade matching platform for corporate bonds, with necessary modifications. Institutional infrastructure of bond markets are also to be monitored through three organizations: the Primary Dealers Association, the Fixed Income Money Markets Dealers Association (FIMMDA), and the NSE's Committee for the Development of the

Debt Market. The Primary Dealers Association is usually coordinating with the RBI in Government securities.

(4) Corporate debt market

As described above, major financial resources (corporate financing) are bank loans in India, and it has been lagged behind the development of other financial instruments as issuance of stocks. Commercial papers (CP), Certificate of Deposits (CD), corporate debentures, bonds, and the fixed income securities are issued by financial institutions and local authorities. Corporate debt market has not been developed, due to institutional constraints, market liquidity, as well as merits of holding corporate bonds are not so large, compared with government bonds.

The composition of the debt markets is predominantly dominated by public debts (Govt. [central & state] Bonds; PSU Bonds), and the share of the public bonds among total debt issued is around 70%. It is also to be noted that frequently traded bonds are concentrated in relatively few numbers; 5 most traded corporate bonds: 58.45%; 10 (71.29%); 15(78.31%).

|--|

	To	tal Debt Iss	sued	Growth (%)			
	Total	Corporate	Govt.	Total	Corporate	Govt.	
1999/00	1,727	594	1,133				
2000/01	1,850	565	1,284	7.1	-4.9	13.3	
2001/02	2,040	515	1,525	10.3	-8.8	18.8	
2002/03	2,350	531	1,819	15.2	3.1	19.3	
2003/04	2,509	527	1,981	6.8	-0.8	8.9	
2004/05	2,050	594	1,456	-18.3	12.7	-26.5	
2005/06	2,636	818	1,817	28.6	37.8	24.8	
2006/07	2,926	924	2,002	11.0	12.8	10.2	

Source: RBI, National Stock Exchange

Table 7: Resource mobilisation by the corporate sector

(Rs. bn)

1 FY	2 Public equity issues	3 Public Issues	Debt issues 4 Private placements	5 Total	6 Total resources (2+5)	7 Share of private placements	8 Share of debt
2000/01	24.79	41.39	524.34	565.73	590.52	92.7	95.80
2001/02	10.82	53.41	462.20	515.61	526.43	89.6	97.97
2002/03	10.39	46.93	484.24	531.17	541.56	91.2	98.08
2003/04	178.21	43.24	484.28	527.52	705.73	91.8	74.75
2004/05	214.32	40.95	553.84	594.79	809.11	93.1	73.51
2005/06	266.95	24.50	682.77	707.27	974.22	96.5	72.60
2006/07	315.35	84.70	1,031.12	1,115.82	1,431.17	92.4	77.97

Source: Researve Bank of India

Nature of corporate bond through private placement

Corporate bonds are usually issued as private placement¹ and mostly by public

¹ Securities Exchange Board of India (SEBI) has defined 'private placement' as an offer or invitation made

sector corporations. It is noted that private placements in India are not really issuance of bonds in true sense, but issued bonds under private placement are usually *disguised* form of borrowing from banks and investors, since major purchasers of bonds are banks and particular companies which have close relations with the issuers. Therefore, bond issuance through private placement is utilized as a pseudo financial scheme for many firms in India.

Private placements usually undertaken in those areas as:

- i) Issued by small or poorly rated firms;
- ii) Small amount of issues, which would not justify the distribution costs of public offer
- iii) Linked to a particular project

Public offerings of corporate bonds are very few in the capital market in India. [Private placements] (2006/07)

- ①Numbers: Private financial(39%); Private non-financial(53%); Public financial (6%); Public non-financial (2%)
- ②Value: Private financial (35%); Private non-financial (23%); Public financial (34%); Public non-financial (8%)

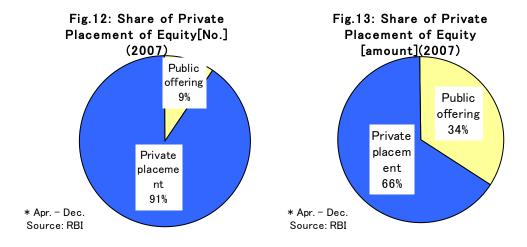
State Level
Undertakings
O.8%
State Financial
Institutions

1.3% Public Sector
Undertakings
(PSU)
6.7%

All Financial
Institutions/
Banks
75.5%

Fig. 11: Distribution of Private Placement of Debt

Source: National Stock Exchange of India, Securities Market in India - An Overview



to less than fifty persons to subscribe to the debt securities.

Relevant legal frameworks of corporate finance

Major regulations and rules on stocks/corporate bonds, etc. and legal framework of corporate finance are mainly based on Securities Contracts Regulation Act (SCRA) as a main capital market law, as well as Securitisation and Reconstruction of Financial Assets & Enforcement of Security Interest (SARFAESI) Act: clarification of the status of securitization.

However, regulatory responsibility on the capital market in India is not very clear, especially on the corporate debt market. Although government bonds are mainly regulated under the auspice of the Reserve Bank of India, many regulatory matters are to be handled by SEBI (Securities Exchange Board of India). In this context, the SCRA is currently being amended to make SEBI the regulator for securitisation.

Involvement of banks means that RBI also has an interest in straight bonds, and its regulations will have an important impact on the market. (e.g. "Guidelines on Securitisation of Standard Assets" [Feb. 2006]) The guideline has imposed more severe capital requirement than Basel II, in terms of first loss, and it might have affected bank loans activities, especially personal loans. The RBI guidelines only apply to securitizations, which defined as a structure involving an SPV, which would cause a growth of direct assignments (e.g. bilateral transactions of assets and cash flows) that are unregulated and do not involve any capital market issues of securities.

(5) Other Debt Instruments

Although the absolute size of India's market for structured finance products is still small, compared with matured markets in industrialized countries, India is the second largest market in emerging Asia for domestic issuance of structured finance markets, including asset-backed securities (ABS); mortgage-backed securities (MBS); collaterised debt obligations (COD); etc., with issuances much higher than \$14 billion, after Korea which had issuances close to \$20 billion in 2006. China, on the other hand, issues much lower than \$5 billion during the year. The market grew more than doubled from \$6.7 billion to \$14.6 billion (Rs 588,380 million) in 2007. Sales of collateralized loan obligations and asset-backed securities led the growth in India, where the instruments were not as complex as in more developed markets.

The asset-backed securities (ABS) have picked up in India, along with single-loan sell downs (SLSD), which is easily issued, since only a single borrower is involved and the securities issued from such loans also have shorter tenors.

(6) Credit risks (for authorities, firms, investors)

It is felt that investment risks are to be well informed among the investors, and in this respect, financial organizations should be responsible for disseminating the risks of trading all the securities. Under Basel II, while the minimum CAR is unchanged at 9%, the risk weights assigned to assets would be proportionate to the credit risk of these assets. Within BASEL II, various approaches have been prescribed with progressively increasing risk sensitivity. Banks are required to have relatively high statutory reserve requirement of 25%.

Adoption of Basel II in India has not been delayed even compared with the major industrialized countries like the USA (to be delayed by 2010). Foreign banks and all Indian Banks with foreign branches adopted Basel II on 1March2008. All other commercial banks (except Local Area Banks and Regional Rural Banks) are to migrate by not later than March 2009.

RBI has prescribed that all unrated exposures of Banks over Rs.500 million migrating to Basel II would carry a 150% risk weight for the financial year 2008-09. The threshold is Rs. 100 million from April 1, 2009. In the first stage, Indian Banks would have to adopt 'Standardized approach' for Credit risk. Credit ratings awarded by recognized rating agencies would be used to assign risk weights to bank exposures.

It is considered that the adoption of Basel II would have some positive impact on the banking business in general, since more practical risk weights are introduced, depending the sectors to be financed. Formerly, the risk weights were uniformly determined as 100% in the case of Basel I. Fore example, lending to those sectors as agriculture, retail and small and medium enterprises (SMEs) is now counted as risk assets of 75 %, in stead of 100%, which would facilitate overall accounting risk assets.

On the other hand, credit to small firms might be decreased, due to the adoption of Basel II. Furthermore, it should be noted that it would take some period to see the real impact of BASEL II on the domestic economy in India. The overall favourable effects of adoption of Basel II might be carefully examined from the point of view of its effects upon small and medium enterprises (SMEs). With the application of prudential regulations under Basel II, it is likely to increase the cost of bank lending to developing countries as a whole².

Therefore, the government authority would have to take some practical measures to minimize the negative impact upon small and medium firms with the application of risk weights in financial institutions, especially for banks to be utilized by small entities in India.

(7) Constraints of development of private debt markets

Its is commonly recognized that the past unfortunate experiences in the bond markets in India in the late 1990s when many issued debentures and corporate bonds defaulted, due to the deterioration of the economy, have resulted in lost confidence among the investors in India. Among the total bond issued in India, only 4-5 of the

_

² Griffith-Jones and Persaud (2008)

total amount (approx. Rs.30 trillion) were issued publicly, and almost all the bonds have been issued through private placement. The share of bonds among the mutual funds is about 20 % of the total (Rs. 6 trillion).

It is generally difficult for small and medium firms to issue bonds, due to unexpected risks and costs to be borne by the companies. Most bonds are issued by large firms and relatively limited

There are also several constraints for bond markets in micro aspects as follows:

- i) Complexities in taxation (in particular stamp duty)
- —stamp duty is high, typically 0.375% for debentures, strictly ad-valorem, no volume discount)
- The rates of stamp duty are different in each state, and also variable depending upon both location and the nature of the issuer

The rates of stamp duty are not uniform in different states, and that ranged from 0.2% to 11%, typically 0.375%, depending upon location (various states have set their own rates). The unevenness of stamp duty is one of the most important barriers for development of corporate bond markets in India.

- iii) Absence of parallel debt-oriented risk management tools in particular, the lack of bond futures, corporate bond repos and credit derivative markets)
- iv) regulatory conflict (e.g. SEBI, RBI)
- v) complexity of issuance process and time to be required for public offering (disclosure requirements for prospectus; no provision of shelf registration, etc.)
- vi) costs to be borne for disclosure and due diligence for public offering are high for issuers, especially small firms

On the other hand, macro aspects of constraints include as follows:

- i) Crowding-out effects of government capital requirements
- ii) Limited demand of bond finance
- iii) State-dominated nature of much of the banking system
- iv) Limitations on international investment
- v) Remaining effects of exchange control

There are also institutional aspects of constraints for expanding domestic bond markets as follows:

- i) Incentives for bond trading are relatively low, since state bank deposits are guaranteed, and favourable conditions for individual savings
- ii) Government guarantees remains present in the market, explicitly or implicitly

iii) Commercial banks remain closer to state sector (dependent upon the state business; non-performing loan(NPL) situation of the banks has improved substantially iv) No special needs for investors for bonds issued through private placement to increase transparency

Essentially corporate bonds and other debt securities include risks such as:

- ① interest rate risk (higher in future [fall in debt prices])
- ② reinvestment risk (fall in interest rates in the future)
- ③ inflation risk (reduce effective income)
- 4 liquidity risk
- (5) default risk (higher risk associated with higher risk premium and yield)

Considerable efforts have been made to establish free and open debt markets and removal of constraints for development of corporate bonds markets. So far, relatively little has been dome to reduce barriers to institutional investors, as follows:

- ① Strict control on private issuance of corporate bonds
- ② deregulation on listing of corporate bonds (listing norms to be eased)
- ③ harmonization of stamp tax
- (4) relaxation of the investment mandates of institutional investors
- ⑤ reforms of regulations of the investment mandates of institutional investors
- 6 trading, clearing, settlement systems to be reformed

(1) Others (specific local conditions in the capital / financial markets)

Under the current financial turmoil in the world, Indian firms might be affected in overall profit among the increased conditions in business risks, and as a result, credit ratings could be downgraded and increase in default rates in the coming years.

2. Credit Rating Agencies in India

(1) General Feature

Credit Rating Agency system and rating agencies in India are relatively well developed and experienced. Their ratings in general have gained confidence in the domestic market.

There are three different credit rating categories: one is 'national scale' which covers local currency bonds and other debt instruments; the others are 'global scale' ratings under which sovereign and local currency denominated debt instruments. Credit ratings fall under four categories: long-term, short-term, fixed deposit, and corporate credit ratings. The long-term instruments include bonds, debentures, other securities, term loans, and other fund-based and non-fund-based facilities. The short-term instruments refer to commercial paper, short-term debentures, certificate of deposit, inter-corporate deposits, working capital borrowings, etc.

Local rating agencies evaluate all issuers by local standards of risk assessment in

the 'national scale', with the top rating of "AAA" awarded to the best local companies. The national scale is different from the "global scale" ratings, in the sense that the latter would not only evaluate the credit risks of particular companies but also the sovereign risks of each country. The gaps between the national and global scale ratings could be adjusted with the application of the sovereign ratings undertaken by agencies like S&P and Moody's as the maximum rating scales. However, there would be still some difference in ratings by local rating agencies and global scale agencies, since several factors are to be considered: i)strong ties to the government; ii)support from members of the same corporate groups; iii) main bank relations; iv) degrees of disclosure and corporate governance, etc.

Although the absolute size of the corporate debt market in India is still small, ratings of corporate debt has increased significantly, especially in the past five years.

Table 8: Ratings Assigned for Long-term Corporate Debt Securities [% of Total]

AAA AA ABBB NonInvestment Total

	A.	AΑ	A	A	l A	4	BI	3B	Inves	tment	Tot	tal
	Share (No.)	Share (value	Share	Share (value	Share (No.)	Share (value	Share (No.)	Share (value	Share	Share (value	No.	Rs. Bn
1999/00	35.0	83.0	25.9	9.4	25.0	6.1	7.7	0.8	6.4	0.6	220	1,177
2000/01	38.3	76.6	33.6	10.1	21.4	11.6	3.1	1.3	3.7	0.3	295	1,279
2001/02	31.7	61.6	33.5	27.8	24.0	9.3	7.8	1.1	3.0	0.2	334	1,412
2002/03	45.6	76.0	27.1	13.8	18.2	7.5	6.3	1.6	2.8	1.0	351	1,418
2003/04	53.3	77.5	26.3	14.9	18.3	6.1	6.9	1.1	1.1	0.4	377	1,670
2004/05	56.7	73.1	22.4	22.2	11.8	3.7	7.1	1.9	1.8	0.3	490	2,187
2005/06	54.6	73.2	30.8	16.3	9.4	7.6	4.4	0.3	0.8	0.0	478	3,826
2006/07	57.4	79.5	26.5	16.0	9.7	1.8	6.1	2.7	0.4	0.0	544	3,356
2007/08	39.6	73.2	30.4	19.4	19.8	5.7	7.5	1.5	3.2	0.3	845	6,208

Source: Reserve bankof India, SEBI Bulletin

(2) Systems of credit ratings (regulating authorities; regulations, etc.)

All the capital market in the primary and secondary markets are governed by the Securities Exchange Board of India (SEBI), and the domestic credit ratings agencies are also under supervision of the SEBI

Credit agencies in India usually undertake default studies. Definition of default is defined as any missed payment on its rated instrument, with some exception of missed payments attributable to technical reasons (e.g. procedural delays caused by government machinery etc.) which are likely to be rectified within a short time, are not placed in the default grade immediately. If, however, such delays are not rectified within a short time, ratings are placed in the default grade.

However, many debt, including Government Bonds and corporate bonds and other securities are owned by financial institutions, including banks and mutual funds(UTI, etc.), so that RBI(Reserve Bank of India) is also involved in the financial market policies. SEBI and RBI are in general not coordinated among each other.

Since several authorities/ organizations are involved in the financial and capital

markets in India, several policy-related matters are not well-coordinated among the parties concerned, especially RBI and SEBI.

(3) Overview of Credit rating agencies in India

Local credit rating agencies in India undertake those bonds and other financial instruments in local scale, while both foreign and local currency denominated bonds in global scale are to be covered by international credit rating agencies (e.g. S&P and Moody's). The credit rating of local credit rating agencies (CRAs) usually follow the processes of collection of relevant information either published data and close consultations with issuers, followed by internal rating procedures.

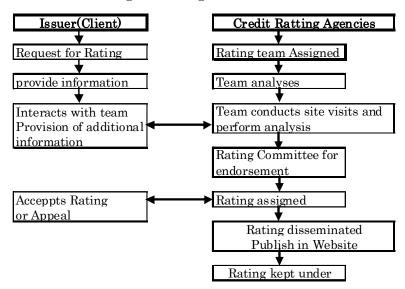


Fig. 14: Rating Process in India

477 4	CRISIL	ICRA	CARE
1 Year of establishment	1987	1991	1993
2 status/nature	Subsidiary of Standard and Poor's (S&P)	Subsidiary of Moody's	Independent Indian agency (by Indian banks[IDBI, SBI, Canara])
3 Ownership structure	Majority(55.57%) by S&P (listed)	Largest share by Moody's	yet to be listed
4 Covered issues	11,026 issues and 5,716 issuers(Rs.22.52 trillion of debt,) companies to over 500 Indian and international clients across financial, corporate, consulting and public sectors. (as at December	Approx. 4380 instruments, approx. 500 issues, outstanding debt of Rs. 14.79 trillion rated.	
5 Major activities ①credit ratings and risk		local currency) under four categories	s: long-term, short-term, fixed
-Rating schemes	deposit, and corporate credit rating ①Debt instruments (manufacturing companies, banks, financial institutions (FIs), infrastructure; state governments and municipal corporations); ② Structured finance; ③Funds; ④	①Debt Instruments; ②Structured	①Debt Instruments: ②Issuer Rating: ③Loan Rating: ④Claims Paying Ability Rating of Insurance Companies: ⑤Corporate Governance Ratings: ⑥Fund Credit Qaulity Rating: ⑦SME
	Governance & Value Creation; ⑤ Real Estate Developers/Project Rating; ⑥ Maritime G	FinanceRating; Thine credit rating, etc.	rating; ⑦IPO Rating; ⑧ Microfinance Institution (MFI) Grading; ⑨ Project, Project consul
clients/ assigned bodies	Corporate Sector Companies; Banks/ Financial institutions; Housing finance companies; Infrastructure sector companies; services; Municipal and local bodies; State gov.; non-banking finance companies; Real estate	Manufacturing firms; Banks/ financial institutions; Housing finance companies; Infrastructure sector companies; services; Municipal and local bodies; State gov.; non-banking finance companies	Corporate, Banks, Financial Institutions (FIs), Public Sector Undertakings (PSUs), State Government bodies, Municipal Corporations, Non-banking Finance Companies (NBFCs), SMEs, Micro finance institutions
· others	structured finance; guaranteed securities	Grading Services(construction entities; real estate development; mutual fund schemes; healthcare; maritime training; Small scale enterprises)	commericial paper; Fixed Deposit, Bonds; Debentures; Hybrid instruments; Structured Finance; Preference Shares, Loans, Asset Backed Securities(ABS), etc.
②Economic / industrial researches	Research on India's eocnomy, industries and companies, global equity research	responsible by ICRA Ltd.	responsible by CARE
3management advisory services	Overall management issues, including risk management	by ICRA Management Consulting Services (IMaCS)	CARE Advisory Services (independent division) for bid process management, business and
© Others	Fund services, etc.	Group includes ICRA Techno Analytics Ltd.(IT, software), ICRA Online Ltd., Mutual Fund Services.	financial restructuring, enterprise
6 Rating Methodology (see also Table on credit rating risk assessment)	Factors considered: Corporate governance practices by CRISIL GVC diagnostic study	Factors considered: companies' profits/ losses of company, and others such as	Factors considered Corporate Governance Ratings(CGR), Corporate & Value
	Financial Ratios (e.g. capital structure; interest coverage; debt service coverage; net worth; profitability margin; return on capital employed; net cash accruals to total debt ratio; current ratio)	industry characteristics; regulations; competitive position of the issuer; operational efficiency; mangement quality; new projects risks and other associate companies; funding policies of the issuer; financial flexibility; accounting quality; profitability; financial risks(level of leveraging); liquidity position, etc.	Creation(CSV) Ratinos Quantiative factors(asset quality, resources; liquidity, etc.); Qualitative factors (ownership; management; accounting quality, etc.)
7 Mapping (long-term and short-term)	①Long-term (AAA~BBB·); Short-term(A1+~A3) ②Long-term(BB+~C·); Short-term(P4) ③Long-term(D); Short-term(P5) Prefix used: 'F'(financial sector), 'CCR' (corporate credit rating)		①Long-term (CARE AAA~CARE BBB-); Short-term(PR1 ~PR3) ② Long-term(CARE BB+~CARE C-); Short-term(PR4) ③Long- term(CARE D); Short-term(PR5) CARE

8 Rating Outputs	default study (1992-2007); transition study	Default study (2002-2007)	Default study (2003-2007) [static pool/ Cohort used. (mainly by); tracks long/medium term ratings]
9 Major focus on rating and analysis	The introduction of CRISIL Complexity Levels for financial instruments Criterion used include: i)Ease of calculation of payout and returns; ii)Clarity on timing of cash flows; iii)Number of counterparties involved in the transaction; iy)Financial flexibility	Assess future cash generationcapability and debt servicing ability of the issuer	Assess future cash generationcapability and their adquacy to meet debt obligations in adverse conditions; to determine the long-term fundamentals and the changes
10 Special features	World fourth largest credit rating firm with over a 70% share of the Indian ratings market Firstly introduced default study in India in 1992 Independent Committee of the Boal No significant invlovement by S&P in management and credit rating activities Stability rates of ratings(85%) Abundant data set (4642 long-term; 1669 structured finance data noints)	Close Cooperation with Moody's in local credit ratings (in particular information services for global scale ratings)	a founder of ACRAA (Association of Credit Rating Agencies in Asia) Overseas advisory activities (e.g. an Mexican ratings firm)

Sources: CRISIL, ICRA, CARE

Table 10. Assessi	CRISIL	ICRA	CARE	
1 Economy	(1)Industry risk	①Industry characteristics	(1)Industry/Economic risk	
Industry	· Macroeconomic factors	②Regulations in the sectors	• Economic industry environment	
	 growth prospects; demand-supply dynamics 	3 level of technological developmen	t · Economy wide factors	
2 Business	technological change;	Asensitivity to possible changes in	·Business cycles, etc.	
risks	• Market sizes	business/economic circumstances	·Changes in technology	
	 Extent of competition, cyclicality 		*International/ domestic competitive factors in industry	
	 regulatory environment 	©		
	(2)Market Position	operational efficiency	•Market share	
	 Key competitive advantages 	©Operational efficiency	•Entry barriers	
	• Market share movement		•Demand supply factors	
	 Pricing power(ability to pass on input cost increases) 		·Price trends	
	 distribution network 		• Diversification	
	· Brand strength		Seasonalty and Cyclicality	
	(3)Operating efficiency		(3)Operating efficiency	
	· Cost structure		•Size (financial flexibility)	
	 Technological factors 		·Cost structure (effeiciency)	
	capital intensity/ utilization		·Capital intensity	
	· R&D capabilities			
	①Accounting quality(overstatement/ understatement;	①Future earnings under	①Financial ratios	
3 Financial risk	qualifications made by auditors; methos of income recognition and depression; inventory valuation policies;	varioussensitivity scenarios (3-5	(growth ratios; profitability ratios; leverages and	
	off-balancesheet items, etc.)	years)	coverage ratios; Turnover ratios; liquidity ratios)	
	②Existing & Future fin position(Capital structure;		②Cash flows	
	Profitability; Debt protection ratios; Sensitivity	2) financial flexibility	<u> </u>	
	analysis; Liquidity/short term factors operational cost	(3) Adequacy of cash flows	③Financial flexibility(alternative access to financial resources)	
	structure; profit potential; projected profitability)			
	③Existing Fin structure, Adequacy of cash flows	Capital adequacy		
	(debt servicing capability)	Shedging of risks	and sensitivity analysis(stress test)	
	(4) Capital adequacy & Financial flexibility			
4 Management	①Goals, philosophies and strategies	1 management quality	①Track record	
Evaluation	2 Corporate strategy	2 funding policies of the issuer	(liquidity; competitive pressures, new project; expansion	
Evaluation	- 1	Zitunding policies of the issuer	& diversification)	
	3 organizational and reporting structure		©Corporate strategy	
	(ability to manage change in the external environment	;	③Performance of group companies	
	5 succession		4 Organizational structure	
			⑤Control systems	
			©Personnel policies	
5 Project risk	Trisks associated with the project and factors in these	commitment to new projects		
evaluation	②time and cost over-runs and technology risk			
	3 existing product line and company's track record			

Source: CRISIL, ICRA, CARE

During the courses of evaluation, several aspects and elements of risk factors of issuers are considered. Major risk weights include industrial and sartorial situations and other macroeconomic factors, financial and managerial factors for generation of profits and prospects of the companies/ entities. It is generally considered that a credit rating indicates the issuer's ability and willingness to pay interest and principal on time.

With regard to affiliates of major credit agencies like CRISIL (S&P) and ICRA (Moody's), there are some differences in their positions on overall policies of credit rating exercises. While CRISIL has kept relatively independent positions in credit ratings exercises locally, ICRA is more involved in credit rating activities of local firms by the parent company (Moody's).

Rating-default statistics from domestic rating agencies in India are prone to greater variability than those from international rating agencies.

Performance of local credit rating agencies (accumulated default ratings; transition; yields and ratings, etc.) are shown by each credit rating agencies, which include: Crisil Default Study (2007), CARE default study

i) Credit Rating Information Services of India Limited(CRISIL) [S&P affiliate]

Among the credit rating agencies in India, CRISIL is one of the leading credit ratings agencies which cover extensive sectors of industries and follow procedures for fair rating through substantial analyses in India. CRISIL was established as an independent body in 1992, and became affiliates of S & P in 1996. CRISIL was taken over by S&P in 2004, which holds stake of 51% of CRISIL.

As one of the major characteristics of CRISIL on credit ratings and default study, CRISIL has default rate for company analyses in credit rating exercises. Other credit rating agencies are mainly focusing on failures of debt. Unlike ICRA (affiliate of Moody's), CRISIL has an independent committee on the local credit ratings and not much involved by S&P in local bond ratings.

The rating methods have been established through the relatively long experience of credit rating. To cater for uniform valuations CRISIL launched the CRISIL Bond Valuation Matrix (CRISIL BVM), which has since been mandated by SEBI/AMFI as a uniform pricing standard for the mutual fund industry. As of date nearly Rs. 80,000 crore (US \$ 18 billion) of fund portfolio holdings are marked-to-market everyday, based on the CRISIL Bond Valuation Matrix. The launch of the CRISIL BVM has not only set a uniform pricing standard but has also led to a considerable deepening of the corporate bond market and helped develop the broader concept of identifying and pricing "risk" inherent in securities of a portfolio.

Rating Methodologies

CRISIL's analysis on each credit is carried out by a team of at least two analysts.

The analysis is based on information obtained from the issuer, and on an understanding of the business environment in which the issuer operates; it is carried out within the framework of clearly spelt-out rating criteria. The analysis is then presented to a rating committee comprising members who have the professional competence to meaningfully assess the credit, and have no interest in the entity being rated. The rating committee determines the rating to be assigned.

CRISIL has introduced a qualitative cum quantitative approach for banks and financial institutions, following a structured methodology called the 'CRAMEL' model, which comprises i)capital adequacy; ii)resource-raising ability; iii)asset quality; iv)management and systems evaluation; v)earnings potential; vi)liquidity/asset liability management.

Long-term rating categories range from 'AAA' to 'D', and apply '+' or '-' signs as suffixes to ratings from 'AA' to 'C'. Short-term rating categories range from 'P1' to 'P5'; a '+' sign also applied for ratings from 'P1' to 'P3'.

Major credit rating agencies in India like CRISIL undertake cumulative default rates for structured finance securities, which are now increasing in the domestic capital market in India. Default study (by CRISIL) indicates declining trend in CRISIL-rated default rates for the last 3 years (2007 study) and that the ratings are highly stable (85%)

Table 11: CRISIL Average Cumulative Default Rates (1992-9 (%)

Rating	Sample Size	1-Year	2-Year	3-Year
AAA(①)	419	0.00	0.00	0.00
AA(2)	593	0.00	0.22	0.22
A(3)	239	0.42	1.03	1.97
BBB(4)	86	3.49	5.42	8.47
Investment Grade (1)~4	1337	0.30	0.63	0.99
Speculative Grade	84	15.48	20.58	2058

 $Note: with drawal \hbox{-} adjusted figures$

Source: CRISIL Ratings

Table 12-1: Short-term Average One-Year Transition Rates (1992-2007

(%)

Ratings	Sample	P1+	P1	P2+	P2+	P3	Speculative
P1+	2783	97.6	1.9	0.3	0.1	0.1	0.0
P1	400	17.0	80.3	1.5	0.8	0.5	0.0
P2+	34	0.0	17.6	76.5	2.9	2.9	0.0
P2	20	0.0	15.0	5.0	55.0	0.0	5.0
P3	3	20.0	0.0	0.0	0.0	66.7	33.3
Speculative	2	0.0	0.0	0.0	0.0	0.0	100.0
Total	6311						

Source: CRISIL Rating

Table 19-9: Average One-Vear Transition Rates (1909-2007)

Table 12	Table 12-2: Average One-Year Transition Rates (1992-2007)									
Ratings	Sample	AAA	AA	A	BBB	BB	В	C	D	
AAA	1845	98.2	1.5	0.1	0.0	0.0	0.0	0.1	0.1	
AA	1606	2.7	90.2	6.2	0.5	0.3	0.1	0.0	0.0	
Α	1705	0.0	4.3	83.3	6.2	4.6	0.2	0.6	0.8	
BBB	667	0.0	0.3	5.2	74.8	13.3	1.3	2.0	3.1	
BB	372	0.0	0.5	0.0	4.0	73.1	1.6	4.9	15.9	
В	34	0.0	0.0	0.0	5.9	0.0	55.9	8.8	29.4	
<u>C</u>	82	0.0	0.0	0.0	1.2	0.0	0.0	69.5	29.3	
Total	6211									

Source: CRISIL Rating

Table 13: One-Year Stability Rates (1992-2007)

Years	AAA	AA	A	BBB	Overall
1992-2007	97.4	90.3	82.7	73.7	84.9
1992-2006	97.6	89.9	82.6	73.6	84.5
1992-2005	97.2	89.7	84.4	73.3	84.0
1992-2004	96.9	89.3	82.4	73.2	83.6
1992-2003	96.4	89.2	82.3	73.3	83.2

Source: CRISIL Rating

BVM (Bond Valuation Matrix)

CRISIL Bond Valuation Matrix (CRISIL BVM), which has since been mandated by SEBI/AMFI as a uniform pricing standard for the mutual fund industry. The launch of the BVM has not only set a uniform pricing standard but has also helped develop the broader concept of identifying and pricing "risk" inherent in securities of a portfolio. As of date nearly Rs. 80,000 crore (US \$ 18 billion) of fund portfolio holdings are marked-to-market everyday, based on the CRISIL Bond Valuation Matrix.

The CRISIL BVM identifies the various risk factors like credit risk, interest risk and liquidity risk and using gilt yields as a benchmark, corporate bonds are priced. This is done by applying a spread or yield premium over Gilt across different duration buckets & for different categories of credit risk categories (such as AAA, AA+, etc).

The CRISIL Mutual Fund Indices were constructed in response to the need of providing the fixed income market with a reliable benchmark. Currently, CRISIL gives out the values of CRISIL Gilt Bond Index and the AAA Corporate Bond Index on a daily basis to its clients

Bank Loan Ratings (BLR)

A CRISIL BLR is CRISIL's opinion on the relative degree of risk associated with timely payment of interest and repayment of principal on a specified bank facility. CRISIL assigns BLRs on the same long-term and short-term rating scales as it does its other credit ratings. BLRs can be used by banks to determine risk weights for their loan exposures, in keeping with the Reserve Bank of India's (RBI's) April 2007 Guidelines for Implementation of the New Capital Adequacy Framework.

ii) Investment Information and Credit Rating Agency of India (ICRA) [Moody's affiliate]

ICRA has been providing investors with independent, professional and reliable rating opinions on debt instruments since 1991. ICRA has fully supported the credit rating of local firms by Moody's, including provision of data and information on the firms concerned. While Moody's has its responsibility in credit ratings of local Indian firms for foreign currency denominated bonds, ICRA usually provide relevant information and assist Moody's with local credit analyses.

ICRA undertakes approximately 50 to 60 firms in credit ratings in foreign currency.

The services provided by ICRA include ratings, grading, information and advisory for local firms, investors, and clients. ICRA has broad-based its services to the corporate and financial sectors, both in India and overseas, and offers its services with internationally recognized standards and methods.

 Table 14: ICRA Cumulative Default Rates (2002-07)
 (%)

 Rating
 1-Year
 2-Year
 3-Year

 I AAA (1)
 0.00
 0.00
 0.00

100001111	1 1 0 0 1		0 1 001
LAAA(①)	0.00	0.00	0.00
LAA(②)	0.00	0.00	0.00
LA(3)	2.62	2.62	2.62
LBBB(4)	1.60	3.12	3.12
Investment Grade (1~4)	4.22	5.74	5.74

Note: withdrawal-adjusted

Source: ICRA Update for 2007: Performance of ICRA-Assigned Ratings

Table 15: ICRA Average One-Year Transition Rates

Long-term Ratings(2003-2007)							
Rating	LAAA	LAA	LA	LBBB	NI		
AAA	97.7	2.3	0.0	0.0	0.0		
AA	4.4	93.9	1.7	0.0	0.0		
A	0.0	4.6	87.5	6.8	1.1		
BBB	0.0	0.0	9.7	83.9	6.5		

Source: ICRA

Table 16: Risk Weights under Category

Category of exposure	Risk weights
Residential mortgage	50 ~ 75%*
Common property	150%
Schedule Commercial Banks(SCBs)	20%
Exposure to subordinated debt of banks	100%
Exposure to capital market and non-banking	125% or $150%$
Commercial real estates/ venture capital	150%
State government guaranteed exposures	20%

Note: risk weight subject to a loan-to-value (LTV) ratio of 75%

Source: ICRA New Capital Adequacy Framework under Basel ${\rm I\hspace{-.1em}I}$ Guidelines

iii) Credit Analysis & Research Limited (CARE)

CARE is an independent rating agency promoted by major banks and financial institutions in India. CARE was established by the leading Indian banks and financial

institutions including Industrial Development Bank of India (IDBI), with investment institutions, banks and finance companies in 1993, followed by its first rating in November 1993. The three largest shareholders of CARE are IDBI Bank, Canara Bank and State Bank of India. CARE has been granted registration by SEBI under the Securities & Exchange Board of India Regulation, 1999.

CARE is a board managed company with eminent professionals on the board, and the entire Board comprises of Independent Directors. CARE is the only rating agency in India which operates with an independent rating committee comprising of senior and reputed professionals. CARE has yet to be listed in the Stock Markets in India, and it is under consideration for listing in the national markets. Disclosure has been promoted to meet the standards of listing, including dissemination of information on Web pages.

CARE Ratings cover all types of debt instruments including Commercial Papers, Fixed Deposits, Bonds, Debentures, Hybrid Instruments, Preference Shares, Loans Structured Obligations, Assets Backed Securities, Residential Mortgage Backed Securities, etc.

CARE's rating covers various types of instruments. The total issues rated are 1493 and CARE completed 4677 rating assignments, covering 4324 instruments, having aggregate value of about Rs 12699 billion (as at June 2008), since its inception in April 1993.

Rating Methodologies

Rating methodologies include:

- utilize own data base that include other reliable sources
- Assess future cash generation capability and their adequacy to meet debt obligations in adverse conditions.
- Determine the long-term fundamentals and the probabilities of change in these fundamentals, which could affect the credit-worthiness of the borrower.
- Deals with the operational characteristics and financial characteristics.
- Consider qualitative aspects like assessment of management capabilities
- Determine experienced and holistic judgment, based on the relevant quantitative and qualitative factors affecting the credit quality of the issuer.

Table 17: CARE 3-Year Cumulative Default Rates

	(%)
Ratings	Sample
AAA	0.0
AA	1.1
A	1.9
BBB	7.7
Sub-Investment Grade	20.0

Source: CARE Ratings

Table 18: CARE Average One-Year Transition Rates (2003-200

Table 10. Of	(70)					
Ratings	Sample	AAA	AA	A	BBB	Sub-Investment Grade
AAA	70	100.0	0.0	0.0	0.0	0.0
AA	172	1.2	97.7	0.6	0.0	0.6
Α	82	0.0	4.9	85.4	6.1	3.7
BBB	57	0.0	0.0	1.8	84.2	14.0
Speculative	11	0	0	9.09	0	90.91

(0.6)

Source: CARE Ratings

Table 19: One-Year Stability Rates (2003-2007)

Years	AAA	AA	Α	BBB	Overall
2003-2007	100	97.7	85.4	84.2	91.8

Source: CARE Rating

Table 20: CARE Rating Risk Weight (%)

Table 20. CARL	<i>i</i> maung	Tusk	Weight (70)			
Long Term	AAA	AA	A	BBB	BB+ below	Unrated
Risk Weight(%)	20	30	50	100	150	100
Short Term	PRI+	PR1, PR1	PR2+, PR2, PR2-	PR3+, PR3, PR3-	PR4 & PR5	Unrated
Risk Weight(%)	20	30	50	100	150	100

Source: CARE "Implications of BASEL II on Corpporate Borrowers"

(4) Differences of domestic credit rating agencies and major foreign credit rating agencies

It is common for local credit ratings agencies in India that undertake only domestic credit ratings for short and long-term in local currencies, while international credit ratings in both foreign and local currency (Rupee). Thus, a sort of 'division of labour' is commonly observed between the local credit rating agencies and international credit rating agencies. Credit rating exercises are usually undertaken in accordance with internationally accepted standards and methods, even in local credit rating. It is not precisely adjusted for local credit rating with the sovereign and foreign currency denominated bonds, so that mapping of local credit rating would not be applicable for international credit ratings of local firms.

Mapping of local credit rating in the long and short-term rating is as shown below.

A-BBB+ BBB BBB-P2+ P2 P3+ P3

P1

Source: CRISIL

Α

Table 21-2: Mapping of locally issued debt instruments (ICRA) Short-term LAAA LAA+ LAA LAA-LA+ A1+ LA LA-A₁ LBBB+ A2 LBBB **A**3 LBBB-LBB+ LBB LBB-LB+ LBLB-LC+ LC+ LC-A4LDSource: ICRA

It is also common that sovereign ceiling of India could be applicable for international bond ratings, while some local firms could have the best credit rating scale in local currency and raising thorough local markets in Rupee currency.

(5) Techniques / methods of credit ratings

Credit ratings agencies in India provide the most reliable opinion on risk by combining their evaluating risk and the risk frameworks in the context of business strategies. As in other international credit rating agencies, the major focus is placed on the likelihood of timely payment of the obligations under the rated instrument. The rating agencies in India usually follow the processes of several meetings of issuers and analyses of business environment.

Rating methodology for several sectors of industries, including manufacturing companies may involve intensive risk analysis on business/ industry risks, (incl.market positions; technology; operational efficiency; capacity utilization and flexibility, etc.), financial risks (incl. adequacy of cash flows; financial flexibility; etc.), management and project risks. The analysis is primarily aimed at determining the quantum and stability of the company futures cash flows, considering debt servicing requirements.

In the banks/ financial sector, special features of the entities are focused: capital adequacy; resource-raising ability; asset quality; management and systems; earnings potential; liquidity / asset liability management, etc.

(6) Examples of credit ratings

Credit ratings cover several methods and analyses from IPO to financing for the companies, which include: bank loans (cash credit, term loan, long-term loans, etc.); letter of credit; non convertible debentures; commercial papers, etc. Some examples of credit rating services for Tata group companies by CRISIL are shown in the appendix.

(7) Credit rating agencies and Basel II

On April 27, 2007, The Reserve Bank of India (RBI) issued new guidelines on capital adequacy for banks. These guidelines require banks to link the minimum size of their capital to the credit risk in their portfolios. This is a departure from the present framework, under which banks calculate the minimum size of their capital as a proportion of the entire loan portfolio, regardless of the degree of credit risk. To determine credit risk in their loan portfolios, banks will need to use credit ratings assigned by approved External Credit Assessment Institutions (ECAIs), which include CRISIL, ICRA, and CARE in India. The revised framework for capital adequacy has been effective since March 31, 2008, for all Indian banks having an operational presence outside India (12 public sector banks and five private sector banks) and for all foreign banks operating in India. It will apply to all other commercial banks (except local area banks and regional rural banks) from March 31, 2009.

Under the new framework, banks will need to provide capital for credit risk based on the risk associated with their loan portfolios, if a bank has high-quality credit exposures. The expected effects of Basel II might be positive for the banking sector in general, since the risk weight for small industries reduced from 100% to 75% (formerly, the risk weight was uniformly 100%).

Credit rating agencies in India are expected to analyse the banking sector more carefully from the increased transparency of the financial status and balance sheets of each bank. RBI stipulates a minimum CAR of 9%; Indian Banks have been maintaining higher CAR, in the range of 11-12%. RBI has limited the extent of 'capital relief' a bank enjoy compared to capital required as per Basel I.

Table 22: Basel I vs. Basel II - Risk Weights and Capital Release

(%)

Katıngs	Basel I			Basel II						
			Risk		Capital		Capital			
	Risk	Capital	Weights for	Rated	Required	Unrated	Release	Rated		
	Weights	Required	Rated	Exposures	Unrated	Category B	Unrated	Category B		
			Exposures		Category A		Category A			
LAAA	100	9	20	1.8	9	13.5	7.2	11.7		
LAA	100	9	30	2.7	9	13.5	6.3	10.8		
LA	100	9	50	4.5	9	13.5	4.5	9.0		
LBBB	100	9	100	9.0	9	13.5	0.0	4.5		

Notes Category A = existing exposures and < Rs. 50 crore fresh exposure/ renewals

Category B = fresh exposures/ renewals > Rs. 50 crore

Risk Weights for New Exposure or Renewal if total exposure is > Rs. 500mn: 150%, <Rs.500mn: 100%

Source: CARE Ratings

(8) Problems to be addressed for expanding local credit ratings

In India, the majority of financial resources for firms are bank lending, and pseudo lending through private placement. This situation will affect potential credit rating activities in the local markets.

There are several problems in the domestic bond markets in India for further enhancement of market as follows.

First, very few public offered corporate bonds are issued in the domestic market in India. Most corporate bonds are issued by private placement, due to complexity of procedures, and cost and time to be spent for public offering. Also, the absolute needs for issuance of public bonds are not very large.

Second, the requirement of private placement is not strict and easy for issuance, and it tends to depend on private placement among many firms in India. This is very different from the case of public offering of debt (corporate bond), where cumbersome procedures, including detailed prospectus and other information materials are to be prepared before issuance. The volume of required material to be prepared is normally large and it would take costs and time for public offering, compared with private placement.

Third, technical problems of local scale ratings to be mapped to the international; standard of ratings would be also constraints for promoting locally promoted bonds.

Several deregulation measures have been proposed by public committees, including, the Patil Report [December 2005] (the Report of the High Level Expert Committee on Corporate Bonds and Securitization), which proposes enhancement of the issue base as well as investor base. Several measures have already been taken, including improvement of market infrastructure of corporate bond trading, etc. (see Chapter 2)

The constraints of expanding credit rating activities would not be credit rating agencies per se, but the local financial and capital market conditions are not favourable for credit rating of corporate bonds. Therefore, it is strongly suggested that policy measures are to be further introduced in promoting local bond markets.

3. Problems to be solved and Outlook of Indian Capital Market

(1) Constraints of development of corporate financial markets

Corporate bonds are traded over the counter and through NSE (National Stock Exchange, but the over-the-counter(OTC) market has no depository and clearing house arrangements, as compared with the government securities market, arranged by RBI (Reserve Bank of India). Corporate bond OTC transactions are settled bilaterally between the counterparties, and there is no institutional body of central party.

Corporate bond transactions are not usually reported unless they involve brokers, and not electronic settlement for real-time price discovery mechanism.

The constraints for development of local bond markets include:

- Insufficient demand structure of the markets;
- Fund-raising habits, depending on bank loans and self-financial resources
- Strong bias towards public bonds over private debentures/ corporate bonds, due to stability and market facilities in terms of liquidity
- Procedures and costs of public offering (vs. private placement)
- Environment for corporate bond markets not favourable, due to high and unequal rates of stamp duty in different states
- There would be no urgent need for expanding domestic bond markets,
- i) Incentives for bond trading are relatively low, since state bank deposits are guaranteed, and favourable conditions for individual savings
- ii) Government guarantees remain present in the market, explicitly or implicitly
- iii) Commercial banks remain closer to state sector (dependent upon the state business; non-performing loan (NPL) situation of the banks has improved substantially

Among the above factors, relatively heavy burden of <u>stamp duty</u> could be one of the reasons why corporate bonds have not widely accepted, compared with government and PSU bonds, which have not been levied such duties. The costs to be borne by issuers of corporate bonds are also constraint for issuance of debentures and other commercial paper. At present, private placement is a sort of 'disguised' form of loans from the financial institutions through the capital markets.

The rates of stamp duty are not uniform in different states in India, and that ranged from 0.2% to 11%. The unevenness of stamp duty is one of the most important barriers for development of corporate bond markets in India. The advantage of holding PSU bonds is transferred by endorsement and delivery, with no stamp duty payable. In this respect, corporate bonds have disadvantages over Government and PSU bonds.

Table 23: Report of the High Level Expert Committee (December, 2005)

	Points	Recommendation	Current Status	
1.	Primary Market			
	Stamp Duty	Standardize nationally (in every states)	The proposals/suggestions given by SEBI are being examined by the concerned entities in the Government. (As of March 2008)	
	Tax Deduced Source	Exemption of tax (as Govt. Bonds)		
	Enhancement of the issuer	Reduce time & cost of public issuance	SEBI framed the Draft Regulations on Issue and Listing of Debt Securities (Jan.2008)	
	base	Simplify disclosures required for already listed issuers	Section 60A of the Companies A ct 1956 is also being amended by the Government.	
ı	Enhancement of the	Reform of provident/ pension funds' investment gui		
	investor base	Encourage retail investors to access market though mutual funds and exchnages		
		Foreign institutional investors		
	Consolidate fragmented private placement bonds	Use stamp duty capto encourage re-opening of exist		
	Bond database	Compile and publish list of available bonds and update credit events (by stock exchanges)		
2.	Secondary Market		Government issues clarifications on regulatory jurisdiction over corporate bond market(Dec. 2006)	
	Trade reporting system	Increase transparency	SEBI rationalizes the provisions of continuous disclosures made by issuers (Jan. 2007); NSE & BSE operationalises its reporting platform for corporate bond(Apr. 2007); FIMMDA reporting platform becomes operation (Sep. 2007)	
,	Interst rate derivatives	Increae transparency for OTC trading Introduce exchange traded interest rate derivatives		
i	Market makers	Encourage large intermiediries to act as market ma	akers	
	Clearing & sttlement	Conform to international standards of Deliery versus Payment(DvP)	anonymous order matching platform, a multilateral netting facility (NSE, BSE)	
	Trading platform	Develop order-matching platform	NSE & BSE to set up a reporting platform; corporate bond trading platform (Jul.2007); SEBI has already granted permission to Fixed Income Money Market and Derivatives Association of India (FIMMDA) for setting up of trade reporting platform, which is the third reporting platform, other than those at BSE and NSE.	
	Repos	RBI to permit repos in corporate bonds	BSE and NSE to confirm their preparedness for going in for introduction of repos in corporate bonds	
	Market lot size	Reduce to Rs $100,000$	SEBI decides to reduce tradable lots in corporate bonds in respect of all entities including Qualified Institutional Investors to Rs.1 lakh (Apr. 2007)	
3.	Securitization			
	Stamp dutv Taxation	appropriate rates nationwide Clarification of the tax treatment of pass through p	ayments	
	Listing	No withholding tax Define bonds issued by SPVs legally		
	Widen investor base	Allow larger NBFC and non-NBFC corporates to invest in securitized paper		

Source: Report of the High Level Expert Committee on Corporate Bonds and Securitisation (Dec. 2005)

In general, there are several risks in issuance of corporate debt securities as follows:

- i) interest rate risk (higher in future [fall in debt prices])
- ii) investment risk (fall in interest rates in the future)
- iii) inflation risk (reduce effective income)
- iv) liquidity risk
- v) default risk (higher risk associated with higher risk premium and yield)

For development of financial markets, especially debt market, the Government has already established a high level expert committee ('Patil' Committee') for further development of debt markets in India.

(2) Government policies towards capital markets

In the past, the Indian government has introduced several policy measures to enhance domestic savings rate by national savings schemes with guarantee and favourable terms of savings for households. The financing resources have been delivered through indirect financing from banks.

However, the government authority has recently encouraged bond markets in India to expand the domestic capital and financial market. Considerable efforts have been made to establish free and open debt markets for development of corporate bonds markets, as follows:

- Removal and deregulation of strict control on private issuance of corporate bonds (e.g. registration in a week, etc.)
- Deregulation on listing of corporate bonds (listing norms to be eased)
- Harmonization of stamp tax
- Relaxation of the investment mandates of institutional investors
- Reforms of regulations of the investment mandates of institutional investors
- Trading, clearing, settlement systems to be reformed

So far, relatively little has been realized to reduce barriers to institutional investors

(3) Problems to be solved for Credit Rating in India

Credit rating agencies in India are relatively advanced and have sufficient and appropriate analytical methods and facilities, as well as manpower resources. The constraints for further development of credit rating activities would require further expansion of corporate debt and derivatives markets, since the public debt instruments have been well established in the market. The fundamental problems are not found in the facilities and credit rating agencies per se, but the needs of corporate debt are fairly lacking.

It is therefore required relatively long-term plan for future expansion of private debt markets in India is to be made. However, the current financial and capital markets in India would not be suitable for immediate expansion of bond markets, since it would need further liberalization of capital account and deregulation for increasing demands for debt instruments among investors not only in the domestic but also international markets.

At present, India is now facing pressure from overseas in terms of expanding financial and capital markets, and it would require liberalization of capital transaction and financial liberalization. However, the government authority and the RBI have maintained very cautious stance towards capital account liberalization, since if it were undertaken in short-term, it would cause economic disturbances and fluctuations of the domestic financial market. Thus, it would take a long time to establish a well-defined and fully-operated debt market under fully convertible transactions of

foreign currencies in India.

(4) Promotion of domestic financial and capital markets (in terms of direct finance)

The financial market in India has traditionally been dominated by banking in corporate finance (indirect finance). It is commonly observed among developing and emerging economies that majority of corporate finance is undertaken by bank loans, rather than public offered debt corporate bonds, including debentures and other debt instruments. Even in Japan today, corporate finance is mainly through banking facilities. The current corporate debts are actually quasi-finance by selected institutional investors (banks, funds, etc.) in the form of debentures. Thus, it would take fairly long time to change the current structure of corporate finance mainly through bank loans in India. This is not good or bad thing, but it is quite natural situation where the needs of private firms' finance through capital market are fairly small, beside increase of capital through additional issuance of stocks.

Further promotion of domestic debt markets in India would require further promotional measures of the authority. As indicated in the RBI's annual report 2008/9, several measures are under consideration, which include:

i) Simplification of debt issuance process:

In January 2008, SEBI framed the Draft Regulations on Issue and Listing of Debt Securities and placed the same on the SEBI website along with a consultative paper for Public Comments. The listing conditions for debt are also being rationalized, which include shelf prospectus* for listed corporate entities

* A company filing a shelf prospectus is not required to file a fresh prospectus every time securities are issued subsequently; but it has to file an information memorandum about the changes in the financial position and the charges that have been created since the first issue of securities under that prospectus.

In June 2008, SEBI notified the Securities and Exchange Board of India Regulations, 2008, which defines pre-requisites to list debt securities (non-convertible debt securities (e.g. debentures, bonds, etc. other than Govt. bonds, security receipts and securitized debt instruments). These include: the debt securities proposed to be listed should be dematerialized form; disclosures of details of conditions of issuance and other information (to be available on the web sites); rating to be obtained from at least one credit rating agency, etc.

ii) Rationalization of Stamp Duty

Current system of stamp duty is not uniform between the states and the rates are relatively high. The stamp duty could be considered to be eliminated but at the moment, uniform duty rates are to be introduced in every state.

Table 24: Proposed Stamp Duty (million)			
Maturity	Stamp Duty	Maximum Stamp	
Up to 1 year 0.0	05% (of face value	e) Rs. 1	
1 to 3 years		Rs. 1.5	
3 to 5 years		Rs. 2	
Above 5 years		Rs. 2.5	

Source: Patil Committee Report (2005)

iii) TDS (Tax deducted at source)

TDS is now to be reduced to facilitate bond trading. Finance Minister in his Budget speech in February 2008, of 2008-09 announces that further steps are to be taken to create an exchange-traded market for corporate bonds, both BSE and NSE, which are platforms for trading in corporate bonds. Finance Ministry will introduce some more necessary measures to expand the market for corporate bonds, as stated in the Budget 2008/2009 which includes;

-take measures to develop the bond, currency and derivatives markets_that will include launching exchange-traded currency and interest rate futures and developing a transparent credit derivatives market with appropriate safeguards;

-enhance the <u>tradability of domestic convertible bonds</u> by putting in place a mechanism that will enable investors to separate the embedded equity option from the convertible bond and trade it separately; and

-encourage the development of a market-based system for classifying financial instruments based on their complexity and implicit risks.

-<u>exemption from TDS</u> for corporate debt instruments, issued in the format and listed on recognized stock exchanges.

-promotion of derivative and future trading of bonds in the markets

iv) Strengthening capacity for local credit ratings

Under the current financial turmoil in the world, Indian firms might be affected in overall profit among the increased conditions in business risks, and as a result, credit ratings could be downgraded and increase in default rates in the coming years. It is therefore commended that the past experience of mapping using default rates are to be reevaluated and reflected in local rating exercises that are reliably calculated using observations made over a period of time.

(5) Outlook and Prospects: Problems to be addressed for expanding the local debt markets and credit rating activities

India has in a position to further promote local debt market, especially corporate

debt markets. India has already has relatively liquid benchmark yield curve of up to 30 years for government debt securities, and also the liquidity of repurchase market has gradually been improved for the corporate bond market.

However, there are several areas to be solved for further promotion of regional bond markets, and credit rating systems for local firms.

First, advantages and merits for issuance of private placement could be gradually changed though increasing transparency and some policy disincentives for private placement over public issuance of bonds.

Second, the current relatively strict foreign exchange and capital control regulations and systems in India have been constraints for promotion of bond and debentures trading in India for international investors.

Liberalization of the foreign exchange controls and financial sectors have gradually been liberalized. Indian companies have been permitted to raise resources from abroad through issue of ADRs, GDRs, and Foreign Currency stock markets. FIIs have been allowed to invest in all types of securities including government securities. The trading platforms of Indian exchange are now accessed through internet from anywhere in the world³. It has been decided that some external borrowing is to be liberalized: AD Category - I banks are allowed to convey 'no objection' under the Foreign Exchange Management Act (FEMA), 1999 for creation of charge on immovable assets, financial securities and issue of corporate or personal guarantees in favour of overseas lender / security trustee, to secure the ECB to be raised by the borrower (as of 11 July 2008).

However, there still exist regulations with regards to cross-border trading, including capital account controls and foreign exchange restrictions include as follows:

- External Commercial Borrowings (ECB) is strictly controlled by the authority (Reserve Bank of India), with certain amount to be set as ceiling of external loans for firms (e.g. US\$50 million per month for one firm, \$500 million per year).
- Only specialized firms (e.g. trading companies) are allowed to hold special foreign reserve account for commercial trade purposes
- strict control of commercial borrowing, with amount of US\$ 20 million per month for one firm in principle (by RBI)
- exchange control regulations limit foreign investors to a cumulative total of \$1.5 bn securities (approximately Rs 80bn)

Although corporate debt issues in India have increased significantly in recent years, the Asian bonds denominated in Asian currency unit proposed for trading among the Asian markets might be fairly unrealistic to be realized in the near future,

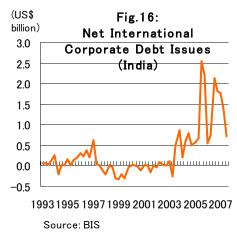
³ BIS (2008b) p.188

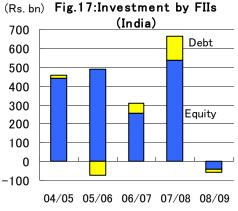
especially for the Indian context. There would be several steps to be undergone for India to introduce such bond schemes.

Table 25: External Financing (Bonds, Equities, and Loans)[2007] (US\$ million)

Country	Equity Issuance	Bond Issuance	l l'Atal		Total(%, GDP)
Emeriging Total	170,744	207,877	282,866	6,661,488	
India	15,382	13,688	25,439	54,509	4.7
China	36,973	6,489	16,780	60,242	1.9
Hong Kong	12,339	8,317	11,368	32,024	15.5
Korea	3,503	25,377	22,092	50,972	4.8
Singapore	4,066	5,919	9,444	19,429	12.0
Taiwan	6,121	1,064	17,299	24,484	6.7
Russia	23,747	29,575	23,028	76,350	6.1
Turkey	2,358	6,725	20,285	29,368	5.9
UAE	4,219	13,322	18,550	36,090	19.0
Argentina	1,098	3,501	4,876	9,475	3.6
Brazil	30,326	10,614	22,537	63,477	4.8
Mexico	2,027	6,470	7,321	15,818	1.8

Source: IMF Global Financial Stability Report, IIF





Source: SEBI Bulletin (June 2008)

The Government and monetary authority including RBI have kept relatively firm position towards foreign exchange and financial controls to maintain the stability of domestic financial and forex markets. At present, it is appropriate for the Indian financial and monetary authorities to maintain the current positions. However, some internationally recognized firms in India (e.g. Tata motors) may expand issuance of ADRs and other corporate bonds in the international markets (e.g. Euro market). This would expand the potential of issuance of corporate debt instruments in public. Although it would take sometime to expand the private debt markets in India, it would need further deregulation on foreign investment in the capital and financial market in the long-run, if the country would need to expand and diversify the domestic markets.

It would also required to liberalize foreign exchange regime for capital account transaction in the future, if the country should expand the corporate debt instruments. Large companies, like Tata Motors, for example, could issue ADRs and other form of

financial instruments.

The rating agencies in India would have already abilities to undertake relatively fair and systematic rating exercises for issuance of corporate bonds, both domestically and internationally. It is therefore commended that harmonization and adjustment between "local scale" and "international scale" ratings are to be further promoted. The affiliated agencies like CRISIL and ICRA could utilize their own ratings system that could be easily comparable to that of international ratings taken by S&P and Moody's.

However, private debt instruments should be naturally developed in line with the needs of corporate sector, and the ratings industry would expand along with the sophistication of the corporate financial structure in India in the long-term.

References

ADB, "India's Bond Market — Developments and Challenges Ahead," in *Asian Bond Monitor 2008*, April 2008 pp.53-82

BIS (2008a), Quarterly Bulletin, June 2008

BIS (2008b), "Regional financial integration in Asia: present and future," *BIS Papers No.42*, October 2008

CARE (Credit Analysis & Research Limited) Web http://www.careratings.com

CARE (2008), "Impact of Union Budget 2008-2009," Feb. 29, 2008

CRISIL (Credit Rating Information Services of India Limited) Web http://www.crisil.com/

Gopinath, Shymala (2007), "Development of Local Currency Bond Markets: The Indian Experience," Workshop on 'Debt, Finance and Emerging Issues in Financial Integration,' Commonwealth Secretariat London, March 6-7, 2007

ICMA (2008), "The Development of India's Corporate Debt Market," ICMA Centre, University of Reading. and City of London, February 2008]

ICRA (Investment Information and Credit Rating Agency of India) Web http://www.icra.in/ Institute of International Finance (2008), "Capital Market Monitor,"

Keio University (2006), "The Indian Bond Market: Current Situations and Development."

March 2006

National Stock Exchange of India (2007), "Indian Securities Market, A Review (ISMR)," Reserve Bank of India (2008), Monthly Bulletin

Securities Exchange Board of India (2004), "Corporate Debt Market in India: Key Issues and Some Policy Recommendations," *Working Paper* No.9, July

Securities Exchange Board of India (2008), SEBI Bulletin, Vo6.No.6, June 2008

Sophastienphon, Kiatchai, Y.Mu, and C. Saporito, "South Asian Bond Markets: Developing Long-Term Finance for Growth," World Bank (2008)

World Bank (2008), Web http://www.worldbank.org/

[Appendix 1] Example of Credit Ratings (CRISIL)

E 1 4 1 01/	Sectors	Field / Nature	Ra	ting
Tata Autocomp GY	Batteries	Bank Loan Rating - Cash Credit	BBB- Stable	
Batteries Pvt Ltd.		Bank Loan Rating - Term Loan	BBB-	<u>Stable</u>
		Bank Loan Rating - Letter of Credit	P3	
ata Autocomp Systems	Auto Ancillaries	Non Convertible Debenture	AA	Stable
.td.		Bank Loan Rating - Cash Credit Limit	AA	Stable
		Bank Loan Rating - Term Loan Facilities	AA	Stable
		Bank Loan Rating - Letter of Credit Limit	P1+	
ata BP Solar India Ltd	Power	Non Convertible Debenture	AA	Stable
		Bank Loan Rating - Cash Credit	AA P1+	Stable
		Commercial Paper	4	
		Bank Loan Rating - Letter of Credit	P1+ P1+	
ata Capital Protection	Capital Protection	Bank Loan Rating - Bank Guarantee Structured Debt Obligation	AAA (so	
und (Five Years and	Oriented Fund	Structured Debt Obligation) prov.	
Six Months Plan)	Ratings) prov.	
ata Capital Protection	Capital Protection	Structured Debt Obligation	AAA (so	
	Oriented Fund	Surganon) prov.	
ix Months Plan)	Ratings		, ,	
ata Chemicals Ltd.	Diversified	Short Term Debt	P1+	
ata Ficosa Automotive	Auto Ancillaries	Bank Loan Rating - Long Term Loans	BBB-	Stable
ystems Ltd.		Bank Loan Rating - Cash Credit	BBB-	Stable
		Bank Loan Rating - Bills discounting	P3	
		Bank Loan Rating - Letter of Credit Limit	P3	
ata Industries Ltd.	Miscellaneous	Non Convertible Debenture	AA	Stable
		Short Term Debt	P1+	
ata Investment	Investment /	Fixed Deposit	FAAA	Stable
orporation Ltd.	Holding Companies	Non Convertible Debenture	AAA	Stable
ata Johnson Controls	Auto Ancillaries	Bank Loan Rating - Long Term Loans	AA-	Stable
utomotive Ltd.		Bank Loan Rating - Cash Credit	AA-	Stable
ata Motors Limited.	Automobiles 4	Pass Through Certificate	AAA (so	
Erst while Tata	wheelers	Structured Debt Obligation	A(so)/	
ngineering &		Short Term Debt	P1+	
ocomotive Company		Bank Loan Rating - Cash Credit Limit	AA-	Stable
td.)		Bank Loan Rating - Short-Term Facility	P1+	
ata Power Company	Power	Non Convertible Debenture	AA	Stable
td., The (formerly Tata		Bank Loan Rating - Cash Credit/ Working Capital	AA	Stable
lectric Companies)		Demand Loan		
		Bank Loan Rating - Over Draft/ Working Capital	AA	Stable
		Demand Loan		
		Bank Loan Rating - Letter of Credit/ Bank	P1+	
		Short Term Debt	P1+	0: 11
ata Sky Ltd.	Media and	Bank Loan Rating - Long Term Loans	A -	Stable
	Entertainment	Bank Loan Rating - Short Term Loans	P2+	
		Bank Loan Rating - Bill Discounting Limit	P2+	
		Bank Loan Rating - Letter of Credit	P2+	
		Bank Loan Rating - Bank Guarantee Limit	P2+	
	Miscellaneous	Non Convertible Debenture	AAA	Stable
ata Sons Ltd.		Deal Lean Detine Transfer	A A A	
ata Sons Ltd.		Bank Loan Rating - Term Loan	AAA	
ata Sons Ltd.		Bank Loan Rating - Overdraft Facility	AAA	Stable
ata Sons Ltd.		Bank Loan Rating - Overdraft Facility Fixed Deposit	AAA FAAA	Stable
	Charles Ch	Bank Loan Rating - Overdraft Facility Fixed Deposit Commercial Paper	AAA FAAA P1+	Stable
ata Steel Company	Steel & Steel	Bank Loan Rating - Overdraft Facility Fixed Deposit Commercial Paper Commercial Paper	AAA FAAA P1+ P1+	Stable
ata Steel Company	Steel & Steel Products	Bank Loan Rating - Overdraft Facility Fixed Deposit Commercial Paper Commercial Paper Fixed Deposit	AAA FAAA P1+ P1+ FAAA	Stable Stable
ata Steel Company td.	Products	Bank Loan Rating - Overdraft Facility Fixed Deposit Commercial Paper Commercial Paper Fixed Deposit Non Convertible Debenture	AAA FAAA P1+ P1+ FAAA AA+	Stable Stable Stable Stable
ata Steel Company td.	Products Telecommunication	Bank Loan Rating - Overdraft Facility Fixed Deposit Commercial Paper Commercial Paper Fixed Deposit Non Convertible Debenture Bank Loan Rating - Cash Credit	AAA FAAA P1+ P1+ FAAA AA+	Stable Stable Stable Stable Stable
ata Steel Company td.	Products Telecommunication - Services -	Bank Loan Rating - Overdraft Facility Fixed Deposit Commercial Paper Commercial Paper Fixed Deposit Non Convertible Debenture Bank Loan Rating - Cash Credit CRISIL Bank Loan Rating - Term Loan	AAA FAAA P1+ P1+ FAAA AA+ A	Stable Stable Stable Stable Stable
ata Steel Company td.	Products Telecommunication - Services -	Bank Loan Rating - Overdraft Facility Fixed Deposit Commercial Paper Commercial Paper Fixed Deposit Non Convertible Debenture Bank Loan Rating - Cash Credit CRISIL Bank Loan Rating - Term Loan Bank Loan Rating - Short-Term Loan/Letter of	AAA FAAA P1+ P1+ FAAA AA+	Stable Stable Stable Stable Stable
ata Steel Company td.	Products Telecommunication - Services -	Bank Loan Rating - Overdraft Facility Fixed Deposit Commercial Paper Commercial Paper Fixed Deposit Non Convertible Debenture Bank Loan Rating - Cash Credit CRISIL Bank Loan Rating - Term Loan Bank Loan Rating - Short-Term Loan/ Letter of Credit/ Bank Guarantee	AAA FAAA P1+ P1+ FAAA AA+ A	Stable Stable Stable Stable Stable
ata Steel Company td.	Products Telecommunication - Services -	Bank Loan Rating - Overdraft Facility Fixed Deposit Commercial Paper Commercial Paper Fixed Deposit Non Convertible Debenture Bank Loan Rating - Cash Credit CRISIL Bank Loan Rating - Term Loan Bank Loan Rating - Short-Term Loan/ Letter of Credit/ Bank Guarantee Bank Loan Rating - Short-Term Loan	AAA FAAA P1+ P1+ FAAA AA+ A	Stable Stable Stable Stable Stable
ata Steel Company td.	Products Telecommunication - Services -	Bank Loan Rating - Overdraft Facility Fixed Deposit Commercial Paper Commercial Paper Fixed Deposit Non Convertible Debenture Bank Loan Rating - Cash Credit CRISIL Bank Loan Rating - Term Loan Bank Loan Rating - Short-Term Loan/ Letter of Credit/ Bank Guarantee Bank Loan Rating - Short-Term Loan Bank Loan Rating - Short-Term Loan	AAA FAAA P1+ P1+ FAAA AA+ A P1	Stable Stable Stable Stable Stable
ata Steel Company td. ata Teleservices Ltd.	Products Telecommunication - Services - Equipments / Cable	Bank Loan Rating - Overdraft Facility Fixed Deposit Commercial Paper Commercial Paper Fixed Deposit Non Convertible Debenture Bank Loan Rating - Cash Credit CRISIL Bank Loan Rating - Term Loan Bank Loan Rating - Short-Term Loan/ Letter of Credit/ Bank Guarantee Bank Loan Rating - Short-Term Loan Bank Loan Rating - Letter of Credit/ Bank Bank Loan Rating - Letter of Credit/ Bank	AAA FAAA P1+ P1+ FAAA AA+ A P1 P1 P1	Stable Stable Stable Stable Stable
ata Steel Company td. ata Teleservices Ltd.	Products Telecommunication - Services - Equipments / Cable	Bank Loan Rating - Overdraft Facility Fixed Deposit Commercial Paper Commercial Paper Fixed Deposit Non Convertible Debenture Bank Loan Rating - Cash Credit CRISIL Bank Loan Rating - Term Loan Bank Loan Rating - Short-Term Loan/ Letter of Credit/ Bank Guarantee Bank Loan Rating - Short-Term Loan Bank Loan Rating - Letter of Credit/ Bank Bank Loan Rating - Letter of Credit/ Bank Bank Loan Rating - Letter of Credit Bank Loan Rating - Letter of Credit	AAA FAAA P1+ P1+ FAAA AA+ A P1 P1 P1 P1 AA-	Stable Stable Stable Stable Stable Stable Stable Stable
ata Steel Company td. ata Teleservices Ltd.	Products Telecommunication - Services - Equipments / Cable	Bank Loan Rating - Overdraft Facility Fixed Deposit Commercial Paper Commercial Paper Fixed Deposit Non Convertible Debenture Bank Loan Rating - Cash Credit CRISIL Bank Loan Rating - Term Loan Bank Loan Rating - Short-Term Loan/Letter of Credit/ Bank Guarantee Bank Loan Rating - Short-Term Loan Bank Loan Rating - Letter of Credit/Bank Bank Loan Rating - Letter of Credit/Bank Bank Loan Rating - Letter of Credit Bank Loan Rating - Long Term loans Bank Loan Rating - Long Term loans	AAA FAAA P1+ P1+ FAAA AA+ A P1 P1 P1 P1 AA- AA-	Stable Stable Stable Stable Stable Stable Stable Stable
ata Steel Company td. ata Teleservices Ltd. ata Toyo Radiator Ltd.	Products Telecommunication - Services - Equipments / Cable Auto Ancillaries	Bank Loan Rating - Overdraft Facility Fixed Deposit Commercial Paper Commercial Paper Fixed Deposit Non Convertible Debenture Bank Loan Rating - Cash Credit CRISIL Bank Loan Rating - Term Loan Bank Loan Rating - Short-Term Loan/Letter of Credit/ Bank Guarantee Bank Loan Rating - Short-Term Loan Bank Loan Rating - Letter of Credit/ Bank Bank Loan Rating - Letter of Credit/ Bank Bank Loan Rating - Letter of Credit Bank Loan Rating - Long Term loans Bank Loan Rating - Cash Credit Bank Loan Rating - Cash Credit Bank Loan Rating - Cash Credit Bank Loan Rating - Bill Discounting facility	AAA FAAA P1+ P1+ FAAA AA+ A P1 P1 P1 P1 AA- AA- P1+	Stable Stable Stable Stable Stable Stable Stable Stable Stable
ata Steel Company td. ata Teleservices Ltd. ata Toyo Radiator Ltd. ata Visteon	Products Telecommunication - Services - Equipments / Cable	Bank Loan Rating - Overdraft Facility Fixed Deposit Commercial Paper Commercial Paper Fixed Deposit Non Convertible Debenture Bank Loan Rating - Cash Credit CRISIL Bank Loan Rating - Term Loan Bank Loan Rating - Short-Term Loan/Letter of Credit/ Bank Guarantee Bank Loan Rating - Short-Term Loan Bank Loan Rating - Letter of Credit/ Bank Bank Loan Rating - Letter of Credit/ Bank Bank Loan Rating - Letter of Credit/ Bank Bank Loan Rating - Letter of Credit Bank Loan Rating - Cash Credit Bank Loan Rating - Cash Credit Bank Loan Rating - Bill Discounting facility Bank Loan Rating - Term Loan Facilities	AAA FAAA P1+ P1+ FAAA AA+ A P1 P1 P1 P1 AA- AA- P1+ BBB-	Stable Stable Stable Stable Stable Stable Stable Stable Stable
ata Steel Company td. ata Teleservices Ltd. ata Toyo Radiator Ltd. ata Visteon utomotive Private	Products Telecommunication - Services - Equipments / Cable Auto Ancillaries	Bank Loan Rating - Overdraft Facility Fixed Deposit Commercial Paper Commercial Paper Fixed Deposit Non Convertible Debenture Bank Loan Rating - Cash Credit CRISIL Bank Loan Rating - Term Loan Bank Loan Rating - Short-Term Loan/ Letter of Credit/ Bank Guarantee Bank Loan Rating - Short-Term Loan Bank Loan Rating - Letter of Credit/ Bank Bank Loan Rating - Letter of Credit/ Bank Bank Loan Rating - Letter of Credit Bank Loan Rating - Letter of Credit Bank Loan Rating - Long Term loans Bank Loan Rating - Cash Credit Bank Loan Rating - Bill Discounting facility Bank Loan Rating - Term Loan Facilities Bank Loan Rating - Cash Credit Limit	AAA FAAA P1+ P1+ FAAA AA+ A P1 P1 P1 P1 P1 BBB- BBB-	Stable
ata Sons Ltd. ata Steel Company td. ata Teleservices Ltd. ata Toyo Radiator Ltd. ata Visteon utomoti ve Private imited	Products Telecommunication - Services - Equipments / Cable Auto Ancillaries	Bank Loan Rating - Overdraft Facility Fixed Deposit Commercial Paper Commercial Paper Fixed Deposit Non Convertible Debenture Bank Loan Rating - Cash Credit CRISIL Bank Loan Rating - Term Loan Bank Loan Rating - Short-Term Loan/ Letter of Credit/ Bank Guarantee Bank Loan Rating - Short-Term Loan/ Letter of Credit/ Bank Guarantee Bank Loan Rating - Letter of Credit/ Bank Bank Loan Rating - Letter of Credit/ Bank Bank Loan Rating - Long Term loans Bank Loan Rating - Cash Credit Bank Loan Rating - Bill Discounting facility Bank Loan Rating - Term Loan Facilities Bank Loan Rating - Cash Credit Limit Bank Loan Rating - Cash Credit Limit	AAA FAAA P1+ P1+ FAAA AA+ A P1 P1 P1 P1 AA- AA- P1+ BBB- BBB- P3	Stable Stable Stable Stable Stable Stable Stable Stable Stable
ata Steel Company td. ata Teleservices Ltd. ata Toyo Radiator Ltd. ata Visteon utomotive Private imited	Products Telecommunication - Services - Equipments / Cable Auto Ancillaries Auto Ancillaries	Bank Loan Rating - Overdraft Facility Fixed Deposit Commercial Paper Commercial Paper Fixed Deposit Non Convertible Debenture Bank Loan Rating - Cash Credit CRISIL Bank Loan Rating - Term Loan Bank Loan Rating - Short-Term Loan/ Letter of Credit/ Bank Guarantee Bank Loan Rating - Short-Term Loan/ Letter of Credit/ Bank Guarantee Bank Loan Rating - Letter of Credit/ Bank Bank Loan Rating - Letter of Credit/ Bank Bank Loan Rating - Letter of Credit Bank Loan Rating - Long Term loans Bank Loan Rating - Cash Credit Bank Loan Rating - Bill Discounting facility Bank Loan Rating - Term Loan Facilities Bank Loan Rating - Cash Credit Limit Bank Loan Rating - Letter of Credit Limit Bank Loan Rating - Letter of Credit Limit Bank Loan Rating - Bank Guarantee	AAA FAAA P1+ FAAA AA+ A P1 P1 P1 P1 P1 BBB- BBB- P3 P3	Stable
ata Steel Company td. ata Teleservices Ltd. ata Toyo Radiator Ltd. ata Visteon utomotive Private imited	Products Telecommunication - Services - Equipments / Cable Auto Ancillaries	Bank Loan Rating - Overdraft Facility Fixed Deposit Commercial Paper Commercial Paper Fixed Deposit Non Convertible Debenture Bank Loan Rating - Cash Credit CRISIL Bank Loan Rating - Term Loan Bank Loan Rating - Short-Term Loan/ Letter of Credit/ Bank Guarantee Bank Loan Rating - Short-Term Loan/ Letter of Credit/ Bank Guarantee Bank Loan Rating - Letter of Credit/ Bank Bank Loan Rating - Letter of Credit/ Bank Bank Loan Rating - Long Term loans Bank Loan Rating - Cash Credit Bank Loan Rating - Bill Discounting facility Bank Loan Rating - Term Loan Facilities Bank Loan Rating - Cash Credit Limit Bank Loan Rating - Cash Credit Limit	AAA FAAA P1+ P1+ FAAA AA+ A P1 P1 P1 P1 AA- AA- P1+ BBB- BBB- P3	Stable Stable Stable Stable Stable Stable Stable Stable Stable

[Appendix 2] Credit Rating Chronology for Tata Motors, 2007-2008 [by ICRA]

Date	Report Title
17-Dec-08	ICRA downgrades ratings for 7 vehicle loan-backed transactions originated by Tata Motors Ltd
17 000 00	(TML), reaffirms ratings in 14 other transactions of TML and Tata Motors Finance Ltd (TMFL)
20-Nov-08	ICRA assigns conditional LAAA (SO) ratings to the Rs. 3.51 billion Purchaser payouts backed by loan receivables originated by Tata Motors Limited (TML)— Tata Motors Limited CV Pool Direct Assignment November 2008—II
19-Nov-08	ICRA assigns conditional LAAA (SO) ratings to the Rs. 2.55 billion Purchaser payouts backed by loan receivables originated by Tata Motors Limited (TML)— Tata Motors Limited CV and Auto Pool Direct Assignment November 2008
18-Nov-08	ICRA assigns conditional LAAA (SO) ratings to the Rs. 125 billion Purchaser payouts backed by loan receivables originated by Tata Motors Limited (TML)— Tata Motors Limited CV and Auto Pool Direct Assignment October 2008— II
4-Nov-08	ICRA revises Tata Motor's Long-Term Rating
2-Sep-08	ICRA withdraws ratings assigned to the PTCs under ABS programmes of Tata Motors Limited
24-Jun-08	ICRA downgrades ratings for 4 vehicle loan-backed transactions originated by Tata Motors Ltd (TML), reaffirms ratings in 17 other transactions of TML and Tata Motors Finance Ltd (TMFL)
16-Apr-08	ICRA withdraws LAA* rating on Tata Motors' Rs. 2.5 billion non convertible debt programme
31-Mar-08	ICRA revises Tata Motors' long term ratings to LAA; maintains rating watch with negative implications
5-Jan-08	ICRA places ratings of Tata Motors on rating watch with negative implications
29-Oct-07	ICRA downgrades tranches in 3 vehicle pool-backed transactions originated by Tata Motors, retains all tranches in 17 other transactions
25-Oct-07	ICRA assigns LAA+ to Tata Motors' Fund based limits and A1+ to non-fund based limits
3-Oct-07	ICRA withdraws the ratings assigned to Senior Pass Through Certificates (PTCs) under ABS Programmes originated by Tata Motors Limited
11-Sep-07	ICRA assigns A1+ rating to Tata Motors' short term debt programme for an enhanced amount of Rs. 30 billion
4- Jul-07	ICRA rates Tata Motors Limited's short term debt programme at A1+ for an enhanced amount
24-Apr-07	ICRA assigns conditional LAAA (SO) ratings to the 1.91 billion Purchaser Payouts backed by commercial vehicle loan receivables originated by Tata Motors Limited (TML)
24-Apr-07	ICRA assigns conditional LAAA (SO) ratings to the 1.10 billion Purchaser Payouts backed by commercial vehicle loan receivables originated by Tata Motors Limited (TML)
24-Apr-07	ICRA assigns conditional LAAA (SO) ratings to the 1.73 billion Purchaser Payouts backed by commercial vehicle loan receivables originated by Tata Motors Limited
12-Apr-07 9-Feb-07	ICRA re-affirms the ratings of Tata Motors' long term and short term debt programmes ICRA assigns conditional LAAA (SO) ratings to the 1.80 billion Contributions backed by commercial vehicle loan receivables originated by Tata Motors Limited